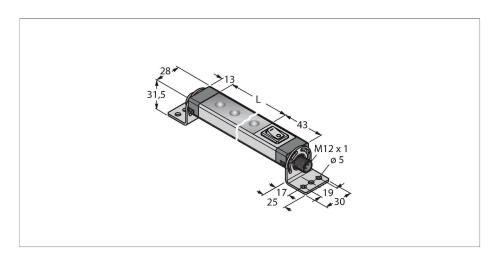


WLS28-2CW990DXPBQ Work Light – Linear Light



Technical data

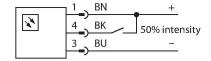
Туре	WLS28-2CW990DXPBQ	
ID	3087824	
Signal and display data		
Purpose	LED work light	
Function	Linear light	
Light type	White	
Color temperature	6100+7000 K	
Luminous flux lumen	2275 lm	
Aperture angle degree	60 °	
Beam angle	wide beam 40-80°	
LED service life (L70)	50000 h	
Dimmable	Two-stage	
Features of color 1	White, Permanently on, 2100 lm	
Electrical data		
Operating voltage	1230 VDC	
DC rated operational current	≤ 2590 mA	
Input power	31.08 W	
Mechanical data		
Cascadable	Yes	
Design	Rectangular, WLS28-2	
Dimensions	1070 x 28 x 21 mm	
Housing material	Metal, AL	
Window material	Polycarbonate, diffuse	
Electrical connection	Connector, M12 × 1, PVC	
Number of cores	4	
Ambient temperature	-40+70 °C	

Features

- ■ON/OFF switch
- Cascadable
- Light beam: 990 mm
- Operating voltage: 12...30 VDC
- ■Protection class: IP50
- Color: White
- ■M12 x 1 male, straight, 4-pin
- ■SMBWLS28RA mounting bracket included

in delivery

Wiring diagram



Functional principle

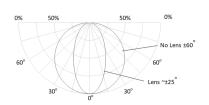
The low-energy LED work lights are ideally suited for industrial applications. The color temperature is between 6,000 and 7,100 Kelvin (cool white). Depending on the model, the luminous flux is 325 or 2600 lumen. Some work lights are switched on/off via supply power (10...30 VDC) and some types by means of a button directly at the LED lamp. In addition, the LED can be dimmed to 50% of its light output by activating a high signal on PIN 4, or for the variants with a switch, by means of a further switch position. On some models the light output is continuously dimmable via a PWM signal on pin 4. Cascadable variants are also available. Variants with a clear or diffuse plastic windows, as well as with an aperture angle of 25°

Application note:

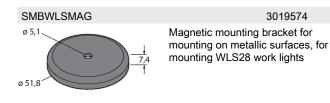
Cascading with 12 V supply allows total light length of 1.4 m. Cascading with 24 V supply allows total light length of 3.0 m. Cascading with 30 V supply allows total light length of 3.1 m.

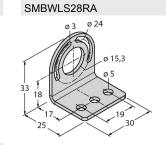
At 50% light intensity, the length specifications should be doubled.

Storage temperature	-40+70 °C
Relative humidity	090 %
Protection class	IP50
Tests/approvals	
Approvals	CE, UL



Accessories





Mounting bracket, angled, metal, for WLS28 work lights, 5 mm drill holes, screw set included

3015764

SMBWLS28SP 28,9 35 17,8 0 7,1 35

3088063 Snap bracket for mounting WLS28 work lights

Accessories

Dimension drawing	Туре	ID	
M12 x 1 o 15 14	RKC4.4T-2/TEL	6625013	Connection cable, female M12, straight, 4-pin, cable length: 2 m, sheath material: PVC, black; cULus approval; other cable lengths and qualities available, see www.turck.com
015 M12x1 265 265 32	WKC4.4T-2/TEL	6625025	Connection cable, female M12, angled, 4-pin, cable length: 2 m, sheath material: PVC, black; cULus approval; other cable lengths and qualities available, see www.turck.com