

Satron VG Flush Mount Pressure Transmitter



SATRON VG pressure transmitters are our most widely used transmitters for measuring the pressure of clean gases, steam and non-crystallizing liquids. VG is compatible with the PASVE® mounting and service valve for easy access to the sensor even during process cycles. Transmitter is flush mounted that means that with Satron couplings or PASVE® the possibility of clogging is minimized.

VG is a 2-wire transmitter with HART® standard communication and can be used for ranges 0-4 kPa...0-25 MPa depending on the adjustability of the transmitter. The rangeability is 100:1 for types VG6-VG7.

The transmitter measurement diaphragm is welded to give durability in harsh evironments. When the VG is used with a Satron coupling or PASVE® mounting and service valve the only wetted part is the measuring diaphragm. Several materials and coatings for the diaphragm is available to suit the process media used.

#### **PRODUCT CERTIFICATIONS**

#### European Directive Information: Electro Magnetic Compatibility EMC directive 2014/30/EU

#### ATEX directive 2014/34/EU

Satron Instruments Inc. complies with the ATEX directive

# European Pressure Equipment Directive (PED) 2014/68/EU

All pressure Transmitters

Sound Engineering Practice

Transmitters with nominal pressure higher than 200 bar fulfill the requirements of the Conformity Assessment procedure Module A of the directive

# Hazardous Locations Certifications:

**European Certifications** ATEX Intrisic Safety Certification No:

DNV-2007-OSL-ATEX-1346X

#### **PASVE®** compatibility

VG is compatible with the standard PASVE® mounting and service valve to enable safe removal of the pressure transmitter from the process without stopping the process or without draining the tank.



# ATEX INTRINSIC SAFETY (APPLIES ONLY TO ATEX MODELS)

Certification No: DNV-2007-OSL-ATEX-1346X

**⟨£x⟩** II 1 GD T135°C EEx ia II C T4 -20°≤ T<sub>amb</sub> ≤ 50 °C

(2 GD T135°C EEx ia II C T4 -20°≤ T<sub>amb</sub> ≤ 50 °C ک

Input parameters:

- U<sub>i</sub>= 28 V
- I<sub>i</sub>= 93 mA
- P<sub>i</sub>= 0.651 W
- $C_i = 5 \text{ nF}$

L<sub>i</sub>= 0.2 mH

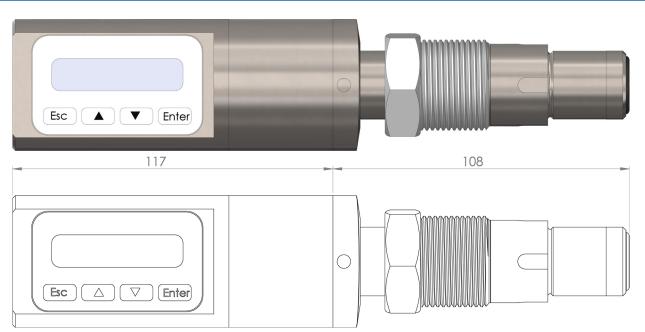
### Special conditions for Safe Use (X)

The enclosure with plastic window and the plastic DIN43650 connector must not be installed in potentially explosive athmosphere requiring category 1 apparatus.

The non-conducting surface of the sensor element may be charged by the flow of non-conducting media, so there may be electrostatic hazard with IIC-gases. These units should be marked 2 GD.

The equipment shall be installed and connected according to the manufacturers instructions.





**Standard model:** VG5 with process connection 1, wetted part material AISI316L, fill fluid Silicone oil, housing with display N, without ATEX, normal temparature

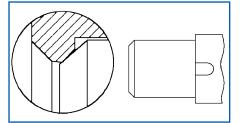
Order code VG5S42SNON, see following pages for details, selection chart on the last page

#### CHOOSING THE TRANSMITTER, see also selection table on the last page:

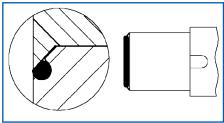
#### **Measurement range**

There are 8 types of VG transmitters for different measurement ranges. Transmitter types VGA are absolute pressure transmitters. Range means the measurement limit of the pressure sensor, from the minimum to the maximum pressure. Span is the transmitter's work range, minimum and maximum to which the the transmitter can be calibrated. For example the VG3 has measurement range of -35 to +35 kPa, but the maximum span is 35 kPa, therefore calibration for the whole range is not possible, but the maximum calibration would be 0 to 35 kPa and minimum -35 to 0 kPa. If the calibration span is not specified the calibration will be done for the maximum range starting from 0 kPa. For available ranges, see selection chart on the last page.

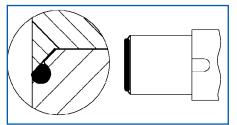
#### **Process seal options**



**Process seal 4 metal/metal taper** Satron standard process connection Diaphragm also on sealing face. All diaphragm materials available.



**Process seal 5 O-ring FPM (Viton®)** 3A approved process connection for hygienic applications. AISI 316L or Duplex diaphragm available.



**Process seal 6 O-ring EPDM** 3A and EHEDG-certified process connection for hygienic applications. AISI 316L or Duplex diaphragm available.

<sup>1)</sup> Not available for measurement range 3
<sup>2)</sup> Minimum process temperature limit 0°C

#### Wetted part material options

Wetted part (part in contact with the process media) in VG Pressure Transmitters is the measuring diaphragm. Other parts are not in contact with process media when using VG compliant process couplings. Material of diaphragm should be chosen according to the process media. For help in choosing the material, please contact us with details of the process. Available materials, see also restrictions above on process seal:

Diaphragm:

AISI 316 (EN 1.4404) Hastelloy®C276 (EN 2.4819)<sup>1)</sup> Tantalum <sup>1)</sup> Titanium Gr2 (EN 3.7035)<sup>1) <sup>2)</sup> Duplex (EN 1.4462)<sup>1)</sup></sup>



# **SATRON VG Flush Mount Pressure Transmitter**

BPLV700 17.09.2021 Rev 5

# **Diaphragm coating**

Measuring diaphragm can be coated to improve the durability of the measurement head in abrasive environments Available options: Gold/Rhodium coating Diamond coating

#### **Filling fluid**

Silicone oilStandard option for fill fluid 3A and EHEDG certifiedInert oilFor Chlorine and Oxygen media applications and other combustive processesNeobee M12When Silicone nor Inert oil are an option. Not available for the high temperature version (H)

85

ά ππο ά

#### Housing options Housing H

Housing with DIN43650 plug connector, no display, electrical inlet PG9. Affordable option for rough environments Materials: Housing AISI316, Seals Viton® and NBR; Test jacks MS358Sn/PVDF, protected with silicone rubber seal; Plug connector: PA6-GF30 jacket, silicone rubber seal, AISI316 retaining screw

Housing With DIN43650 plug connector and manual adjustment, no display, electrical inlet PG9. Affordable option for rough environments Materials: Housing AISI316, Seals Viton® and NBR; Test jacks MS358Sn/PVDF, protected with silicone rubber seal; Plug connector: PA6-GF30 jacket, silicone rubber seal, AISI316 retaining screw

### Housing M

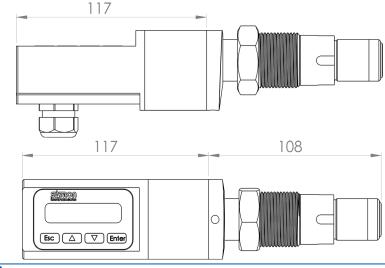
Housing with junction box/terminal strip, no display, electrical inlet M20x1.5 cable gland. Best option for the roughest environments Materials: Housing AISI303/316, Seals Viton® and Nitrile;

### **Housing** N

Housing with junction box/terminal strip, with display, electrical inlet M20x1.5.

Display enables controlling the transmitter at site

Materials: Housing AISI303/316, Seals Viton  $\ensuremath{\mathbb{B}}$  and Nitrile;





#### **Explosion proof**

Housings M, H and N can be ordered with ATEX explosion proof. Housing T is not available as ATEX-model. Housing M has the highest equipment group rating Ex II 1 GD T135°C

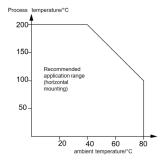
Housing H and N are  $\langle \xi \chi \rangle$  II 2 GD T135 °C. Housing N ATEX transmitters with display are with pushbuttons

#### **Process temperature limits**

The standard version of the VG has process temperature limits between -30 and +125 °C, the high temperature version can endure process temperatures from 0 to +200 °C. See graph on the right for details of the recommended temperature limits. The high temperature version is 40 mm longer than the standard version. High temperature

The high temperature version is 40 mm longer than the standard version. High temperature transmitter is available with all housing types and with silicon or inert oil filling.

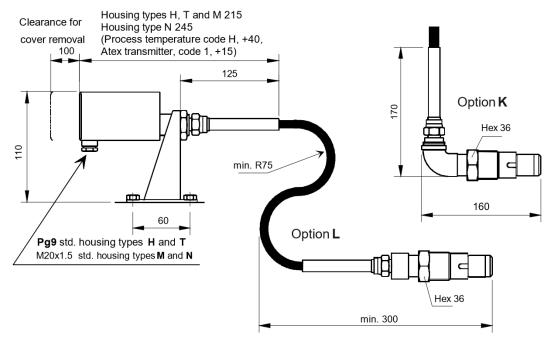
# **SPECIAL OPTIONS**



#### **Remote electronics options**

If the environment is harsh or there are a lot of vibrations, remote electronics option helps to extend the lifetime of the transmitter. Remote electronics are available with straight (option L) or 90° angled sensor head (option K).

Connecting cable is protected with PTFE tube with AISI braiding. Cable length is available from 2 meters up to 10 meters. The mounting plate for the transmitter is included.



#### **Special size of electrical inlet**

Every housing type has their own standard electrical inlet. If different type of inlet is needed it is specified with this option. Three different inlets are available: 1/2 NPT, Pg13.5 and DIN 43650 plug connector. If standard inlet is used no specification for the inlet is needed.



# **TECHNICAL SPECIFICATIONS**

#### **Measuring range and span**

See Selection chart on last page **Temperature limits** 

Ambient: -20 to +80 °C

Unit display: 0 to +50 °C (does not affect the operation of the transmitter) Process:

Standard version:

-20 to +125 °C

High temperature version:

0 to +200 °C

Shipping and storage: -40 to +80 °C

#### **Humidity limits**

0-100% RH, freezing of condensed water not allowed in reference pressure channels.

#### Output

2-wire (2W), 4-20 mA

User selectable for linear, square root or inverted signal or transfer function (16 points) specified by the user.

**Volumetric displacement** 

#### < 0.5 mm<sup>3</sup>/max.span

#### **Pressure limits**

Maximum process pressure (MPa)

Transmitter type	Max. overload pressure	Pressure class
VG3	0.2	PN40
VG4	0.3	PN40
VG5	1.5	PN40
VG6	7.5	PN100
VG7	40.0	PN250
VG8	100.0	PN250

#### Minimum process pressure

T	Minimum pressure for fill fluid (kPa, abs.)		
(°C)	DC200, 100 cSt	Inert oil	
20	5	8	
40	8	10	
80	16	28	
120	21	53	

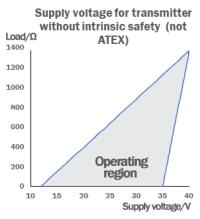
#### Zero and Span adjustment

Zero elevation: Calibrated span is freely selectable on the specified range. Adjustment can be made by using external control shaft, keyboard (transmitters with display option), HART®275/375/475 communicator or with Satron SI-tool.

#### Damping

Time constant continuously adjustable from 0.01 to 60 s.

#### Supply voltage and permissible load



#### **CONSTRUCTION AND CALIBRATION Materials**

see following pages **Filling fluid** 

Silicone oil (VG3-VG8), inert oil (VG3-VG7) or Neobee M20 (VG3-VG7)

#### **Enclosure Protection class**

**IP66** 

### Weight

Transmitter

- with housing types H and T, 0.7 kg
- with housing types M and N, 1.2 kg

#### **PERFORMANCE SPECIFICATIONS**

Tested in accordance with IEC 60770: Reference conditions, specified span, no range elevation, horizontal mounting, AISI 316L diaphragm with process connection 4, silicone oil fill, mounting as instructed in manual.

Other options may affect the permormance

#### Accuracy

(incl. nonlinearity, hysteresis and repeatability)

±0.05% of calibrated span (span 1:1-5:1 / max range)

For measuring ranges 5:1-100:1:

 $\pm [0.025+0.01 \times (\frac{\text{max.span}}{\text{calibrated span}})]\%$  of calibrated span

#### Temperature effect on compensated temperature ranges -20...+80 °C **Process temperature**

Zero and span shift:±0.15% of max. span

#### Long-term stability

±0.1% / max. span /12 months **Mounting position effect** 

Zero error < 0.32 kPa, can be calibrated out

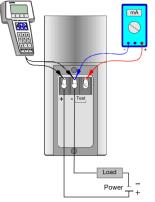
#### Vibration effect

According to IEC 68-2-6: FC ±0.1% of measuring range/ 2g/10 to 2000 Hz 4g/10 to 100 Hz

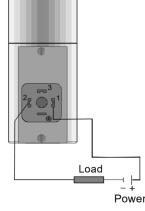
# **Power supply effect**

<±0.01 of calibrated span /V **Insulation test voltage** 500 V rms, 50 Hz

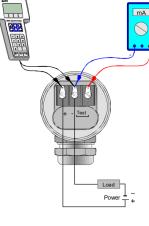
## WIRING DIAGRAMS



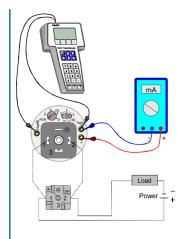
Housing with terminal strip and display, housing N



Housing with terminal strip and display with DIN 43650 plug connector, housing N with special electrical inlet P



Housing with terminal strip, housing M



Housing with DIN43650 plug connector, housings H and T



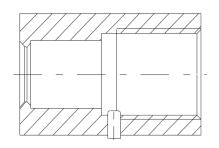
# **SATRON VG Flush Mount Pressure Transmitter** 17.09.2021

# **COUPLINGS**

**BPV710** 

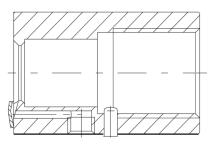
Rev 5

examples only, several other thread and flange sizes and types are available, see VG Couplings brochure for details



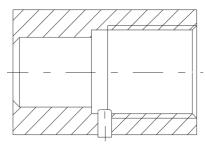
#### Standard coupling G1

Material	Product code	
AISI316L	M546197	
Duplex	M5461978	
Hastelloy C276	M5461973	
Titanium	M5461976	



Standard coupling G1 with cleaning

Material	Product code	
AISI316L	M1050020	
Duplex	M10500208	
Hastelloy C276	M10500203	
Titanium	M10500206	



Hygienic coupling G1

Material	Product code	
AISI316L	M548101	
Duplex	M5481018	
Hastelloy C276	M548102	
Titanium	M548103	



Welding assistant for Satron coupling G1, brass

Product code: M1050420



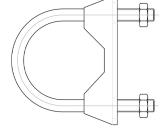




PTFE seal for metal/metal taper on Satron coupling G1

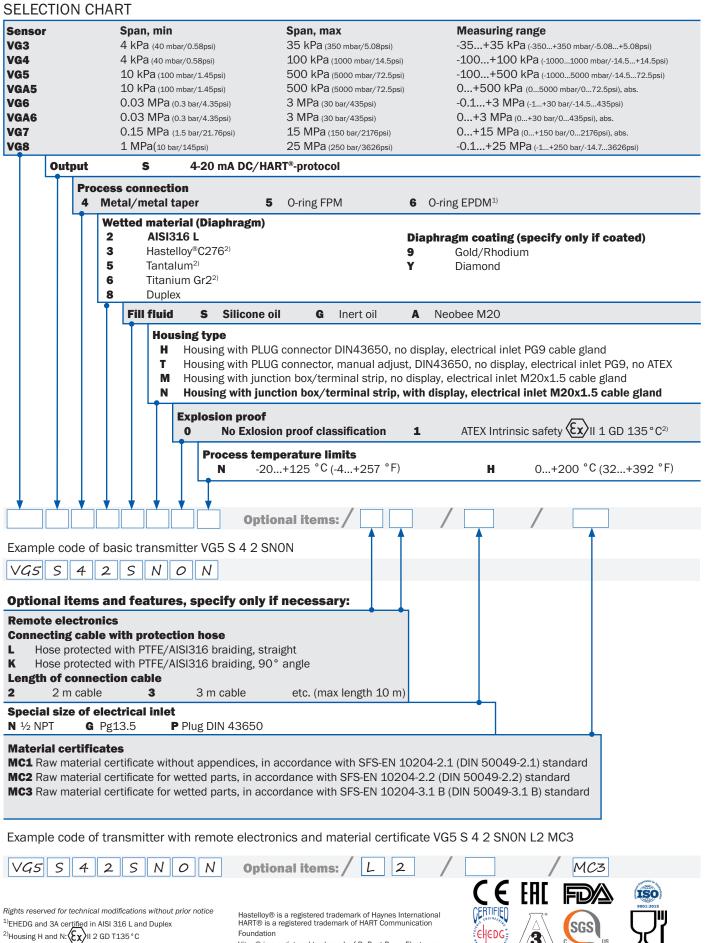
Product code: T546022

Special adapter for Satron coupling G1 Duplex adapter for installing the sensor head into the coupling (3mm depth) Product code: M1050294



Mounting parts for K/L option mounting plate on a pipe, includes 2 x parts in picture M10504025 for Ø 51 mm pipe M10504025-1 for Ø 60 mm pipe





<sup>3)</sup>Only for Process temperature limit "N" -20...+125°C

 $\mathsf{Viton} \circledast$  is a registered trademark of DuPont Down Elastomers  $\mathsf{PASVE} \circledast$  is a registered trademark of Satron Instruments Inc.



46 - 04

800029

EC 1935/2004