



DMP 333

Industrial **Pressure Transmitter** For High Pressure

Stainless Steel Sensor

accuracy according to IEC 60770: standard: 0.35 % FSO option: 0.25 / 0.1 % FSO

Nominal pressure

from 0 ... 100 bar up to 0 ... 600 bar

Output signals

2-wire: 4 ... 20 mA

3-wire: 0 ... 20 mA / 0 ... 10 V

others on request

Special characteristics

- excellent long-term stability, also with high dynamic pressure loads
- insensitive to pressure peaks
- high overpressure capability

Optional versions

- IS-version Ex ia = intrinsically safe for gases and dusts
- SIL 2 version according to IEC 61508 / IEC 61511
- customer specific versions

The pressure transmitter type DMP 333 has been especially designed for use in hydraulic applications with high static and dynamic pressure. The transmitter is characterized by an excellent long term stability, also under fast changing pressure as well as positive and negative pressure peaks.

The modular concept of the device allows to combine different stainless steel sensors and electronic modules with a variety of electrical and mechanical versions. Thus a diversity of variations is created, meeting almost all requirements in hydraulic applications.

Preferred areas of use are

Plant and machine engineering



Machine tools Hydraulic presses Injection moulding machine Handling equipment Elevated platforms Test benches



Mobile hydraulics

















Industrial Pressure Transmitter

Input pressure range	ut pressure range						
Nominal pressure gauge ¹ / abs.	[bar]	100	160	250	400	600	
Overpressure	[bar]	210	600	1000	1000	1000	
Burst pressure ≥ [I		1000	1000	1250	1250	1800	
1 measurement starts with	ambient press	sure					

Output signal / Supply							
Standard	2-wire: 4 20 mA / V _S = 8 32 V _{DC} SIL-version: V _S = 14 28 V _{DC}						
Option IS-protection	2-wire: 4 20 mA / $V_S = 10$ 28 V_{DC} SIL-version: $V_S = 14$ 28 V_{DC}						
Options 3-wire	3-wire: 0 20 mA / $V_S = 14$ 30 V_{DC} 0 10 V / $V_S = 14$ 30 V_{DC}						
Performance	, , , , , , , , , , , , , , , , , , , ,						
Accuracy ²	standard: ≤±0.35 % FSO						
	option 1: ≤± 0.25 % FSO option 2: ≤± 0.1 % FSO						
Permissible load	current 2-wire: $R_{\text{max}} = [(V_S - V_{S \text{ min}}) / 0.02 \text{ A}] \Omega$						
	current 3-wire: $R_{\text{max}} = 240 \Omega$						
	voltage 3-wire: $R_{min} = 10 \text{ k}\Omega$						
Influence effects	supply: 0.05 % FSO / 10 V oad: 0.05 % FSO / kΩ						
Long term stability	≤ ± 0.1 % FSO / year at reference conditions						
Response time	2-wire: ≤ 10 msec						
-	3-wire: ≤ 3 msec						
	nit point adjustment (non-linearity, hysteresis, repeatability)						
Thermal effects (Offset and Spar	n)						
Tolerance band	≤±0.75 % FSO						
in compensated range	0 70 °C						
Permissible temperatures							
Permissible temperatures	medium: -40 125 °C electronics / environment: -40 85 °C storage: -40 100 °C						
Electrical protection	,						
Short-circuit protection	permanent						
Reverse polarity protection	no damage, but also no function						
Electromagnetic compatibility	emission and immunity according to EN 61326						
Mechanical stability							
Vibration	10 g RMS (25 2000 Hz) according to DIN EN 60068-2-6						
Shock	100 g / 11 msec according to DIN EN 60068-2-27						
Materials	, <u> </u>						
Pressure port	stainless steel 1.4404 (316 L)						
Housing	stainless steel 1.4404 (316 L)						
Option compact field housing	stainless steel 1.4305 (303), cable gland brass, nickel plated others on request						
Seals (media wetted)	standard: FKM options: EPDM (for P _N ≤ 160 bar) others on request						
Diaphragm	stainless steel 1.4435 (316 L)						
Media wetted parts	pressure port, seals, diaphragm						
Explosion protection (only for 4	20 mA / 2-wire)						
Approvals	IBExU 10 ATEX 1068 X / IECEx IBE 12.0027X						
DX19-DMP 333	zone 0: II 1G Ex ia IIC T4 Ga zone 20: II 1D Ex ia IIIC T 85°C Da						
Safety technical maximum values	U _i = 28 V _{DC} , I _i = 93 mA, P _i = 660 mW, C _i ≈ 0 nF, L _i ≈ 0 μ H, the supply connections have an inner capacity of max. 27 nF to the housing						
Permissible temperatures for environment	in zone 0: -20 60 °C with p _{atm} 0.8 bar up to 1.1 bar in zone 1 or higher: -20 70 °C						
Connecting cables (by factory)	cable capacitance: signal line/shield also signal line/signal line: 160 pF/m cable inductance: signal line/shield also signal line/signal line: 1 µH/m						

Industrial Pressure Transmitter

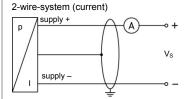
Miscellaneous		
Option SIL2 version ³	according to IEC 61508 / IEC 61511	
Current consumption	signal output current: max. 25 mA	signal output voltage: max. 7 mA
Weight	approx. 140 g	
Installation position	any ⁴	
Operational life	100 million load cycles	
CE-conformity	EMC Directive: 2014/30/EU	Pressure Equipment Directive: 2014/68/EU (module A) 5
ATEX Directive	2014/34/EU	

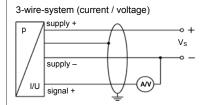
- ³ only for 4 ... 20 mA /2-wire, not in combination with accuracy 0.1 %

 ⁴ Pressure transmitters are calibrated in a vertical position with the pressure connection down.

 ⁵ This disagree is a few points of the property of the company of the pressure of the company of the pressure of the company of the pressure o
- ⁵ This directive is only valid for devices with maximum permissible overpressure > 200 bar

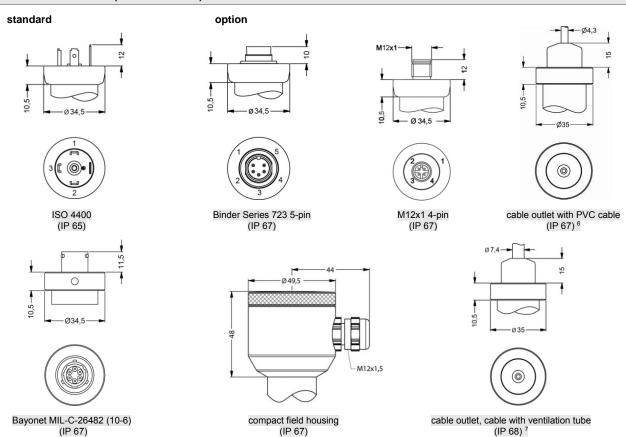
Wiring diagrams





Pin configuration							
Electrical connection	ISO 4400	Binder 723 (5-pin)	M12x1/metal (4-pin)	Bayonet MIL-C- 26482 (10-6)		field housing	cable colours (IEC 60757)
				2-wire	3-wire		(.=0 00.0.)
Supply +	1	3	1	A	A	IN +	wh (white)
Supply –	2	4	2	В	D	IN –	bn (brown)
Signal + (for 3-wire)	3	1	3	-	В	OUT +	gn (green)
Shield	ground pin	5	4	pressure port		Ŧ	gnye (green-yellow)

Electrical connections (dimensions in mm)

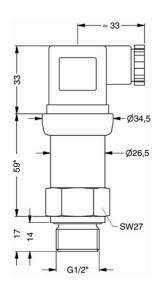


universal field housing stainless steel 1.4404 (316 L) with cable gland M20x1.5 (ordering code 880) and other versions on request

⁶ standard: 2 m PVC cable without ventilation tube (permissible temperature: -5 ... 70 °C)
⁷ different cable types and lengths available, permissible temperature depends on kind of cable

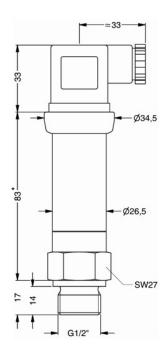
Mechanical connections (dimensions in mm)

standard for accuracy 0.35 / 0.25 %



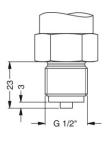
G1/2" DIN 3852 with ISO 4400

standard for accuracy 0.1 %; SIL- and SIL-IS-version

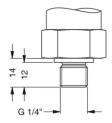


G1/2" DIN 3852 with ISO 4400

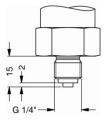
option



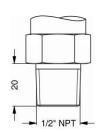
G1/2" EN 837



G1/4" DIN 3852



G1/4" EN 837



© 2018 BD|SENSORS GmbH - The specifications given in this document represent the state of engineering at the time of publishing. We reserve the right to make modifications to the specifications and materials.

1/2" NPT

- \Rightarrow metric threads and other versions on request
- * with electrical connection Bayonet MIL-C-26482 (10-6) increases the length of devices by 5 mm



Ordering code DMP 333 **DMP 333** Pressure 1 3 0 1 3 1 gauge absolute [bar] Input 1 0 0 3 1 6 0 3 2 5 0 3 4 0 0 3 6 0 0 3 100 160 250 400 600 9 customer 9 consult 4 ... 20 mA / 2-wire 1 0 ... 20 mA / 3-wire 0 ... 10 V / 3-wire 3 Intrinsic safety 4 ... 20 mA / 2-wire SIL2 4 ... 20 mA / 2-wire Е The specifications given in this document represent the state of engineering at the time of publishing. We reserve the right to make modifications to the specifications and materials. 1S SIL2 with Intrinsic safety ES 4 ... 20 mA / 2-wire customer 9 consult standard 0.35 % 3 option 1 0.25 % option 2 0.1 % 2 customer 9 consult Male and female plug ISO 4400 0 0 0 0 1 Male plug Binder series 723 (5-pin) A 0 R 0 Cable outlet with PVC cable 3 Cable outlet 4 M 1 0 B G 0 Male plug M12x1 (4-pin) / metal Bayonet MIL-C-26482 (10-6); 2 wire Bayonet MIL-C-26482 (10-6); 3 wire B G 4 Compact field housing 8 5 0 stainless steel 1.4305 customer 9 9 9 consult Mechanical connection 1 0 0 2 0 0 3 0 0 G1/2" DIN 3852 G1/2" EN 837 G1/4" DIN 3852 G1/4" EN 837 4 0 0 1/2" NPT Ν 0 0 customer 9 9 9 consult FKM EPDM ⁵ customer consult Special version 0 0 0 9 9 9 standard customer consult

¹ measurement starts with ambient pressure

² not in combination with SIL

³ standard: 2 m PVC cable without ventilation tube (permissible temperature: -5 ... 70 °C), optionally without ventilation tube

⁴ cable with ventilation tube (code TR0 = PVC cable), different cable types and lengths available, permissible temperature depends on kind of cable, price without cable

⁵ possible for nominal pressure ranges P_N ≤ 160 bar