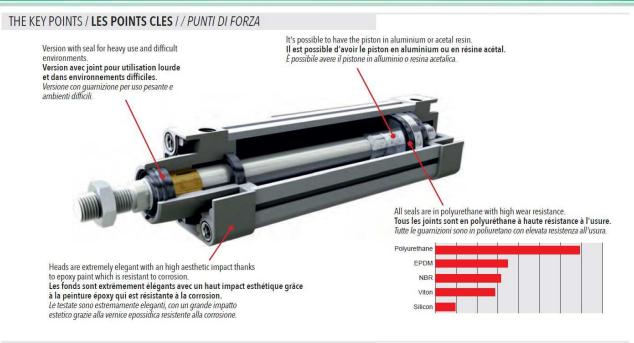


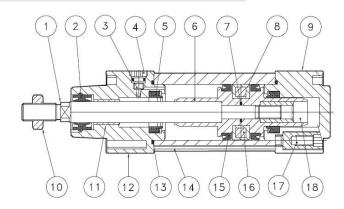
6431.....



## Rohr-Verbindungssysteme · Pneumatik-Hydraulik-Armaturen · Wälzlager-Maschinen



## COMPONENTS / COMPOSANTS / COMPONENTI



	pos.	description / description / descrizione	material / matière / materiale					
	1	rod / tige / stelo	steel C40 / acier C40 / acciaio C40					
	2	rod seal / joints tige / guarnizione stelo	polyurethane / PU / poliuretano					
	3	regulator cushion screw / vis amortissement / vite ammortizzo	nickel plated brass / laiton nickelé / ottone nichelato					
	4	stop cushion srew / <b>stop vis</b> / grano ferma vite	nickel plated brass / laiton nickelé / ottone nichelato					
	5	cushion seal / joint amortissement / guarnizione ammortizzo	polyurethane / PU / poliuretano					
i	6	half piston / semi piston / semipistone	POM or alluminio / aluminium / aluminium					
	7	o-ring	NBR					
	8	guide piston / guide piston / guida pistone	POM					
	9	rear can / fond arrière / testata nosteriore	alluminio / aluminium / aluminium					

pos.	description / description / descrizione						
10	nut / écrou / dado						

11 guide bush / bague guidage / bussola guida

material / matière / materiale

alluminio / aluminium / aluminium

alluminio / aluminium / aluminium

polyurethane / PU / poliuretano

bronze / bronze / bronzo

NBR

plastoferrite

zinc plated steel / acier zingué / acciaio zincato

zinc plated steel / acier zingué / acciaio zincato

zinc plated steel / acier zingué / acciaio zincato

- 12 front cap / nez avant// testata anteriore
- 13 o-ring
- 14 tube / tube / tubo
- 15 piston seal / joint piston / guarnizione pistone
- 16 magnet / aimant / magnete 17 fixing cap screw / vis de tête / vite testata
  - fixing cap screw / vis de tête / vite testata
- 18 fixing piston nut / écrou / dado fissaggio pistone

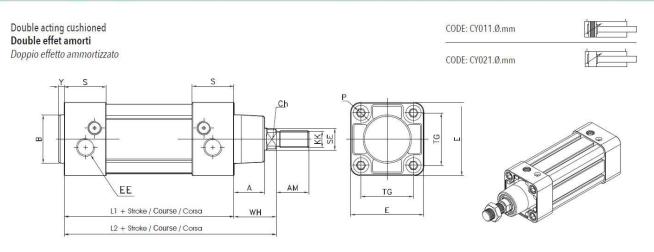
## SEALS KIT / KIT JONTS / KIT GUARNIZIONI







## Rohr-Verbindungssysteme · Pneumatik-Hydraulik-Armaturen · Wälzlager-Maschinen



Ø	Α	AM	B e11	E	EE	Y	КК	Ľ	L2	P	S	Ø SE	TG	WH	CH
32	20	22	30	47	G1/8"	4	M10x1.25	94±0.4	120	M6	28	12	32.5	26	10
40	22	24	35	53	G1/4"	4	M12x1.25	105±0.7	135	M6	30.5	16	38	30	13
50	28	32	40	65	G1/4"	4	M16x1.5	106±0.7	143	M8	31	20	46.5	37	16
63	28	32	45	75	G3/8"	4	M16x1.5	121±0.8	158	M8	35	20	56.5	37	16
80	34	40	45	95	G3/8"	4	M20x1.5	128±0.8	174	M10	36	25	72	46	21
100	38	40	55	115	G1/2"	4	M20x1.5	138±1	189	M10	41	25	89	51	21
125	50	54	60	140	G1/2"	5	M27x2	160±1	225	M12	45	32	110	65	27

1





Rohr-Verbindungssysteme · Pneumatik-Hydraulik-Armaturen · Wälzlager-Maschinen



1