

# More Precision

eddyNCDT // Inductive sensors based on eddy currents





#### High performance for the industry

The eddyNCDT 3060 is a powerful, inductive sensor system based on eddy currents for fast, high precision displacement measurements. The system comprises a compact controller, a sensor and an integrated cable and is factory-calibrated either for ferromagnetic or nonferromagnetic materials.

### Integration into plant and machinery

As sensor and controller are temperature-compensated, a high measurement accuracy can be achieved even in fluctuating temperatures. The sensors are designed for ambient temperatures up to a maximum of +200 °C and an ambient pressure up to 20 bar. The compact controller design as well as the sensor robustness make the measuring system ideal for integration into plant and machinery.

#### New benchmark in controller technology

The industrial-grade M12 Ethernet interface offers a modern fieldbus connection. Configurable analog outputs enable to output the measured values as voltage or current. For operating several systems, a new frequency separation is provided, which enables to operate several sensors next to one another without requiring any synchronization.

Factoria	Controller type			
Features	DT3060	DT3061		
Active temperature compensation for sensor and controller	<b>~</b>	<b>~</b>		
Frequency separation (LF & HF)	~	<b>~</b>		
Industrial Ethernet interface	~	<b>~</b>		
Intuitive web interface	<b>~</b>	<b>~</b>		
Multipoint calibration regardless of the distance (up to 3-point calibration)	<b>~</b>	<b>~</b>		
Scalable measuring range via analog output (teach function)	<b>~</b>	<b>~</b>		
Scalable analog output	<b>~</b>	<b>V</b>		
Switching and temperature outputs	-	<b>~</b>		
5-point calibration	-	<b>V</b>		
Storage of multiple characteristic curves	-	<b>~</b>		



When connecting a PC via the Ethernet interface, a modern web interface can be accessed without any further installation and enables the parameterization of sensor and controller. The DT3061 controller provides enhanced features such as 5-point calibration, setting of switching and temperature outputs, as well as storage of multiple characteristic curves.

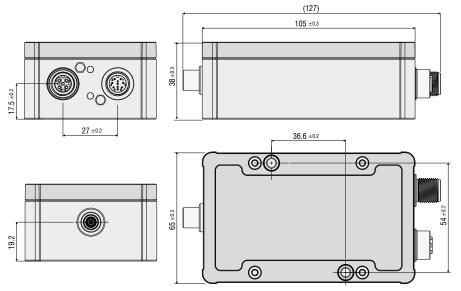
Model		DT3060	DT3061		
Resolution 1)	static (20 Hz)	0.002 % FSO			
Resolution 9	dynamic (20 kHz)	0.01 % FSO			
Frequency response (-3dB)		selectable (20 kHz, 5 kHz, 20 Hz)			
Measuring rate		50 kSa/s			
Linearity 2)		$<\pm$ 0.2 % FSO $<\pm$ 0.1 % FSO			
Temperature stability		< 0.015 % FSO / K			
Temperature compensation		+10 +50 °C			
Synchronization		with LF & HF variants			
Target material 3)		Steel, aluminum			
No. of characteristic curves		1 max. 4			
Supply voltage		12 32 VDC			
Power consumption		2.5 W			
Digital interface		Industrial Ethernet			
Analog output		0 10 V; 4 20 mA (short circuit proof)			
Connection		Sensor: pluggable cable via triaxial socket; supply/signal: 8-pole M12 connector; Industrial Ethernet: 5-pole M12 connector (cable see accessories)			
Mounting		through bores			
Temperature range Storage Operation		-10 +70 °C			
		0 +50 °C			
Shock (DIN-EN 60068-2-29)		15 g / 6 ms in 3 axes, 2 directions and 1000 shocks each			
Vibration (DIN-EN 60068-2-6)		5 g / 10 500 Hz in 3 axes, 2 directions and 10 cycles each			
Protection class (DIN-EN 6052	9)	IP67 (plugged)			
Material		die-cast aluminum			
Weight		approx. 230 g			

FSO = Full Scale Output

<sup>1)</sup> RMS noise relates to mid of measuring range

<sup>2)</sup> Value with 3-/5-point linearization

<sup>3)</sup> Steel: St37 steel DIN1.0037 / aluminum: AlCuMgPb3.1645



### Pin assignment IN/OUT/24V IN

Pin	Assignment	Color (cable: PCx/8-M12)
1	Analog output U Displacement	White
2	Supply +24 V	Brown
3	Limit value 1 / U Temp Sensor	Green
4	Limit value 2 / U Temp Controller	Yellow
5	GND Temperature, Limit value	Gray
6	GND analog output	Pink
7	GND supply	Blue
8	Analog output I Displacement	Red



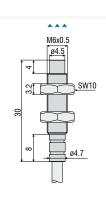
8-pole M12x1 housing connector View on pin side

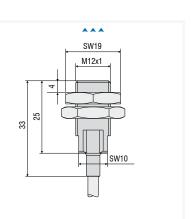


Dimensions in mm, not to scale.

# Measurement direction

14

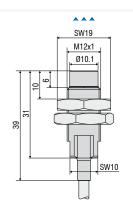


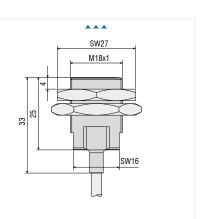


Model		ES-U1	ES-S2
Measuring range		1 mm	2 mm
Start of measuring range		0.1 mm	0.2 mm
Resolution 1) 2) 3)		0.02 <i>μ</i> m	0.04 <i>µ</i> m
Linearity 1) 4)		$<$ $\pm$ 1 $\mu$ m	$<\pm2\mu\mathrm{m}$
Temperature stability 1) 2)		< 0.15 $\mu$ m / K	$<$ 0.3 $\mu$ m / K
Temperature compensation		+10 +180 °C	+10 +180 °C
Min. target size (flat)		Ø 18 mm	Ø 18 mm
Sensor type		unshielded	shielded
Connection		integrated cable, axial, standard length 3 m; 1 m, 6 m, 9 m optional <sup>5)</sup>	integrated cable, axial, standard length 3 m; 1 m, 6 m, 9 m optional <sup>5)</sup>
Mounting		Cable gland (M6)	Cable gland (M12)
	Storage	-50 +180 °C	-50 +200 °C
Temperature range	Operation	-20 +180 °C	-20 +200 °C
Pressure resistance		20 bar (front); 5 bar (rear)	20 bar (front); 5 bar (rear)
Shock (DIN-EN 60068-2-29)		30 g	<b>30</b> g
Vibration (DIN-EN 60068-2-6)		15 g	15 g
Protection class (DIN-EN 60529)		IP68 (plugged)	IP68 (plugged)
Material		stainless steel and plastic	stainless steel and plastic
Weight		2.4 g (without nuts)	11 g (without nuts)

<sup>1)</sup> Valid for operation with DT306x controller, referred to nominal measuring range
2) Relates to mid of measuring range
3) RMS value of the signal noise, static (20 Hz)
4) Only with DT3061 controller and 5-point linearization
5) Length tolerance cable: nominal value +30 %

# Measurement direction

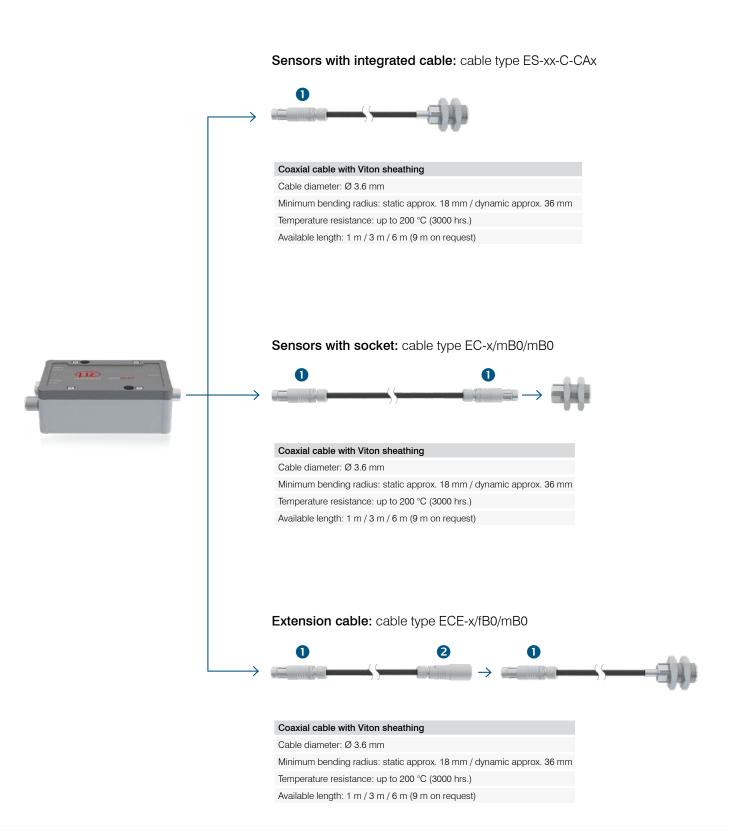




Model		ES-U3	ES-S4
Measuring range		3 mm	4 mm
Start of measuring range		0.3 mm	0.4 mm
Resolution 1) 2) 3)		0.06 <i>μ</i> m	0.08 μm
Linearity 1) 4)		$<\pm$ 3 $\mu$ m	$< \pm 4 \mu m$
Temperature stability 1) 2)		< 0.45 $\mu$ m / K	$<$ 0.6 $\mu$ m / K
Temperature compensation		+10 +180 °C	+10 +180 °C
Min. target size (flat)		Ø 36 mm	Ø 27 mm
Sensor type		unshielded	shielded
Connection		integrated cable, axial, standard length 3 m; 1 m, 6 m, 9 m optional <sup>5)</sup>	integrated cable, axial, standard length 3 m; 1 m, 6 m, 9 m optional <sup>5)</sup>
Mounting		Cable gland (M12)	Cable gland (M18)
Temperature range	Storage	-50 +200 °C	-50 +200 °C
remperature range	Operation	-20 +200 °C	-20 +200 °C
Pressure resistance		20 bar (front); 5 bar (rear)	20 bar (front); 5 bar (rear)
Shock (DIN-EN 60068-2-29)		30 g	30 g
Vibration (DIN-EN 60068-2-6)		15 g	15 g
Protection class (DIN-EN 60529)		IP68 (plugged)	IP68 (plugged)
Material		stainless steel and plastic	stainless steel and plastic
Weight		12 g (without nuts)	30 g (without nuts)

<sup>1)</sup> Valid for operation with DT306x controller, referred to nominal measuring range
2) Relates to mid of measuring range
3) RMS value of the signal noise, static (20 Hz)
4) Only with DT3061 controller and 5-point linearization
5) Length tolerance cable: nominal value +30 %

## Connection cable for DT3060 portfolio sensors



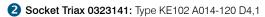
### Plug/Socket

**1** Connector Triax 0323118: Type S 102 A014-120 D4,1

Triaxial connector: Type: mB0

Connection: push-pull

Temperature resistance: 200 °C (3000 hrs.)



Triaxial socket: Type: fB0

Connection: push-pull

Temperature resistance: 200 °C (3000 hrs.)





Article	Description	DT3001	DT3005	DT3060	DT3300	DZ140	SGS
PCx/8-M12	Supply and signal cable 8-pole with M12 connector Standard length: 3 m Optionally available: 5 m/ 10 m /15 m / 10 m as drag-chain suitable variant			x			
PCx/5-M12	Supply and signal cable 5-pole with M12 connector Standard length: 5 m Optionally available: 20 m	x	x				
PC4701-x	Supply and signal cable 8-pole with M12 connector Standard length: 10 m Optionally available: 15 m / 10 m as drag-chain suitable variant						x
SCD2/4/RJ45	Industrial Ethernet cable 4-pole with M12 connector on RJ45 connector Standard length: 2 m			x			
SCAx/5	Signal cable, analog 5-pole with M16x0.75 connector Standard length: 3 m Optionally available: 6 m / 9 m				x		
SCDx/8	Signal cable for switching inputs and outputs: 8-pole with M16x0.75 connector Standard length: 0.3 m Optionally available: 1 m				x		
PSCx	Supply and synchronization cable 5-pole with M9 connector Standard length: 0.3 m Optionally available: 1 m				x		
ESCx	Synchronization cable 5-pole with M9 connector Standard length: 0.3 m Optionally available: 1 m				x		
PC140-x	Supply and signal cable 8-pole connector Standard length: 3 m Optionally available: 6 m					x	
PS2020	Power supply unit Input 100-240 VAC output 24 VDC / 2.5 A; mounting onto symmetrical standard rail 35 mm x 7.5 mm, DIN 50022	x	x	x	x	x	x

### Sensors and Systems from Micro-Epsilon



Sensors and systems for displacement, distance and position



Sensors and measurement devices for non-contact temperature measurement




Measuring and inspection systems for metal strips, plastics and rubber



Optical micrometers and fiber optics, measuring and test amplifiers



Color recognition sensors, LED analyzers and inline color spectrometers



3D measurement technology for dimensional testing and surface inspection