Expansion Thermometers with Micro Switch Combistat, Mechanical Temperature Regulator Model SC15

WIKA Data Sheet TV 28.02

Applications

- Temperature regulation at mechanical engineering
- Temperature regulation in bakery-ovens
- Oil temperature regulation with compressors
- Temperature regulation in the refrigeration industry

Special Features

- Temperature regulator and indication in one gauge
- High switching safety and life span



Combistat SC15

Description

Ingress protection

Case IP 53, terminals IP 00

Nominal size in mm

60, 80, 100

Accuracy class

Class 2 per EN 13190

Scale ranges

-100 °C ... 400 °C

Operating temperature

Ambient: -40 °C ... +60 °C

Scale length

Max. 270 *≮*°

Dial

Aluminium, white, black lettering

Measuring principle

Bourdon tube system

Type of contact

- 1 adjustable change over switch
- 2 adjustable change over switches
- 2 together adjustable change over switches
- 1 adjustable and 1 fixed change over switch
- 1 fixed change over switch
- 2 fixed change over switches

Contacts

Micro switches

Switch rating

5 A non-inductive at max. 250 V 40 - 60 Hz

Standard switch differential

< 2 % of measuring range

Connection, electrical

0.8 x 6.3 mm terminal block or AMP plug connection

Case

Plastic, black

WIKA Data Sheet TV 28.02 · 05/2009



Page 1 of 2

Type of mounting

Panel mounting with clamp (NS 100 with steel case with panel mounting flange)

Capillary

Plastic covered -40 °C ... +120 °C Copper braided -40 °C ... +350 °C Stainless steel -100 °C ... +400 °C

System filling

Xylol, silicone oil, syltherm or nitrogen

Capillary length

Max. 10 m

Capillary outlet

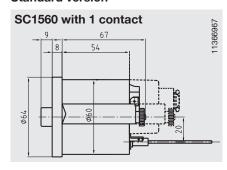
Lower back (LB)

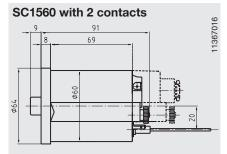
Options

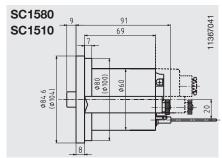
- Case steel
- Case square version (72 x 72 mm, 96 x 96 mm)
- Panel mounting flange
- Protection cap IP 51 or IP 54
- Switch rating 10 A non-inductive at max. 250 V 40 60 Hz
- Other process connections
- Test symbol UL, CSA
- Lase steel with 3 or 4 fixed switches
- Scale °F, °C / °F

Dimensions in mm

Standard version







Design of connection

Plain stem (without thread), SF94

Copper alloy

Stem length = variable

Diameter of stem \emptyset d = 6, 8, 8.5, 10

Male nut with cone sealing, SF91 / SV20

Copper alloy, G 1/2 B, G 3/8 B, M14 x 1.5

Stem length = variable

Diameter of stem \emptyset d = 6, 8, 8.5, 10

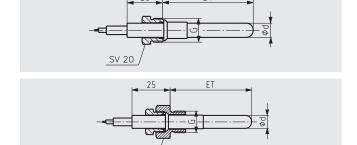
Male nut with fitting SF91 / SV19 M14 x 1.5, G % B, G ½ B, G ¾ B

Copper alloy

Stem length = variable

Diameter of stem \emptyset d = 6, 8, 8.5, 10

25 ET



SV 19

Ordering information

Model / Nominal size / Scale range / Type of contact / Switching points / Capillary / Capillary length / Design of connection / Options

Modifications may take place and materials specified may be replaced by others without prior notice. Specifications and dimensions given in this leaflet represent the state of engineering at the time of printing.

Page 2 of 2

WIKA Data Sheet TV 28.02 · 05/2009



WIKA Alexander Wiegand GmbH & Co. KG

Alexander-Wiegand-Straße 30 63911 Klingenberg/Germany Tel. (+49) 9372/132-0 Fax (+49) 9372/132-406

E-mail info@wika.de www.wika.de