Safety & Shut-off Blocks HYDAG

SAF Series Safety & Shut-off Blocks



Description

HYDAC safety and shut-off blocks are designed to protect, shut-off, and discharge hydraulic accumulators or user units. The compact design simplifies the hydraulic system connection and offers the following advantages:

- minimum space compared to individual components
- reduced installation time
- various system connections
- system lockout

Safety & Shut-off Block Features

- 1 pressure relief valve (DB12)
- 2 pressure gauge (optional)
- 3 main shut-off valve
- 4 manual bleed valve
- 5 2-way solenoid operated bleed valve (optional)
- 6 accumulator

Circuit Diagram

Note: When using hydro-pneumatic accumulators for stored hazardous energy, HYDAC recommends the use of its Safety and Shut-off Block (SAF) with solenoid operated bleed valve.

Technical Specifications

Fluids

Mineral oil, hydraulic oil, water glycol, non-flammable fluids (other fluids upon request)

Temperature (for carbon steel) 5° to 180°F (-15° to 80°C)

Maximum Working Pressure up to 5800 psi (400 bar)

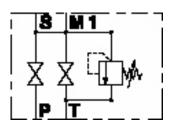
Construction

The Safety and Shut-off Block consists of a valve block, a built-in pressure relief valve, a main shut-off valve, and a manually operated bleed valve. In addition, an optional solenoid operated bleed valve allows automatic pressure relief of the accumulator or user unit and therefore relief of the hydraulic system in an emergency or during shut-down. The necessary return line connection is provided in addition to the gauge connection.

Standard Models

Model with manually operated bleed valve

The basic model type "M" contains a manually operated bleed valve for manual pressure release of the accumulator.

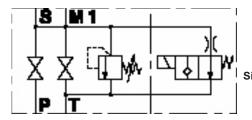


Sizes: SAF 10 M SAF 20 M

SAF 32 M

Model with solenoid operated bleed valve

In addition to the features of the type "M" block, the type "E" model also contains a solenoid operated bleed valve for automatic pressure release of the accumulator.



Sizes: SAF 10 E SAF 20 E SAF 32 E

Connections

S - Accumulator Connection

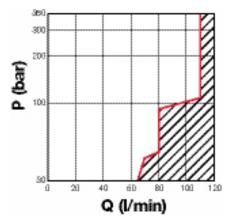
P - System Connection

T - Tank Connection

M1 - Gauge Connection

Pressure Relief Valve (DB12)

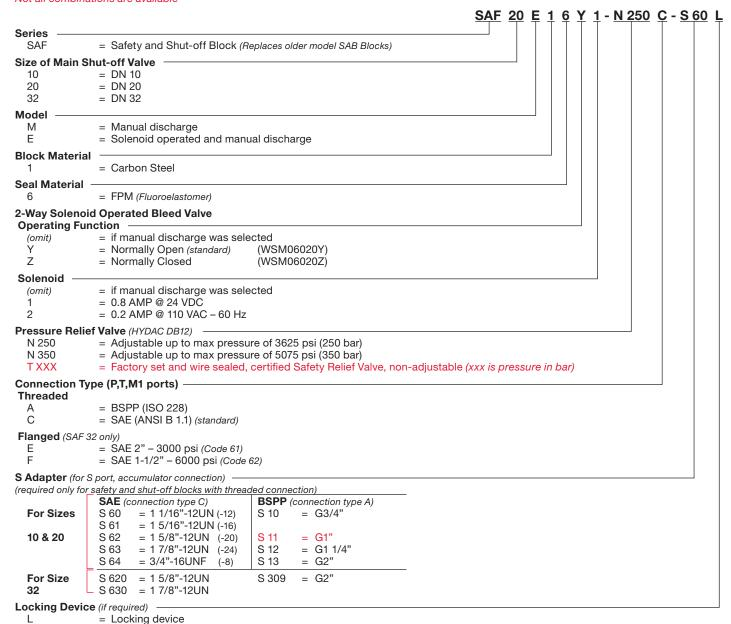
This valve cannot be set to values in the shaded area



Safety & Shut-off Blocks

Model Code

Model Codes containing RED selections are non-standard items - Contact HYDAC for information and availability Not all combinations are available



L

Safety & Shut-off Blocks HYDA

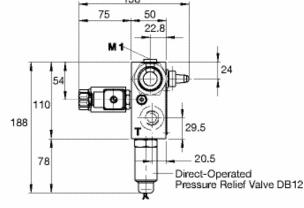


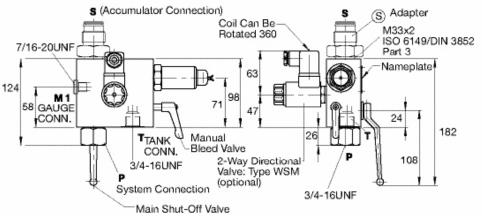
Dimensions SAF 10 M/E...C

Type	Approximate Weight			
Туре	kg (lbs.)			
SAF 10 M	4.2	(9.3)		
SAF 10 E	4.6	(10.1)		

Dimensions in millimeters.

Note: for "M" Type block the 2-way directional valve is replaced with a plug





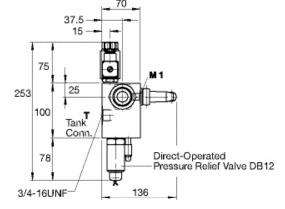
Dimensions are for general information only, all critical dimensions should be verified.

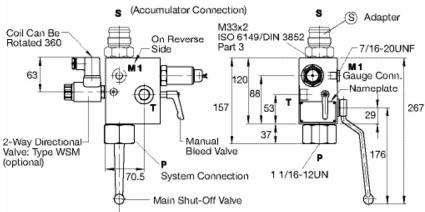
SAF 20 M/E...C

Tora	Approximate Weight			
Туре	kg	(lbs.)		
SAF 20 M	6.8	(15.0)		
SAF 20 E	7.2	(15.8)		

Dimensions in millimeters.

Note: for "M" Type block the 2-way directional valve is replaced with a plug





Dimensions are for general information only, all critical dimensions should be verified.

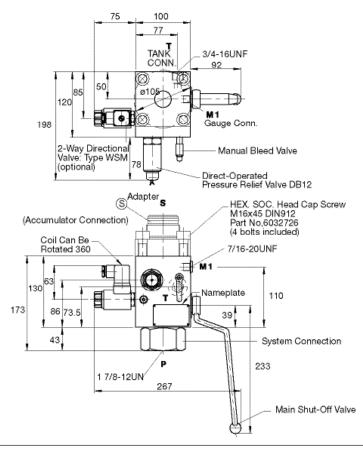
HYDAD Safety & Shut-off Blocks

SAF 32 M/E...C

Type	Approximate Weight			
Туре	kg (lbs.)			
SAF 32 M	12.0	(26.4)		
SAF 32 E	12.4	(27.2)		

Dimensions in millimeters.

Note: for "M" Type block the 2-way directional valve is replaced with a plug



Dimensions are for general information only, all critical dimensions should be verified.

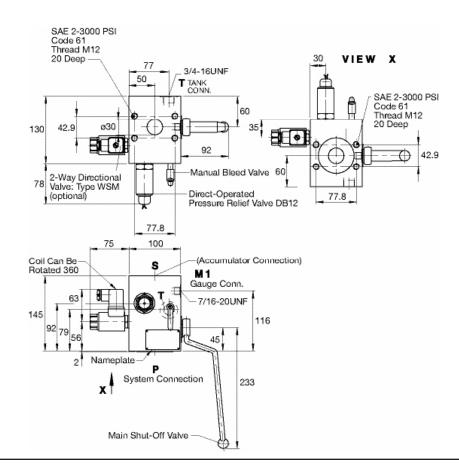
SAF 32 M/E...E

Type	Approximate Weight			
Туре	kg (lbs.)			
SAF 32 M	15.0	(33.1)		
SAF 32 E	15.4	(33.9)		

*Hexagonal socket head cap screws M12x35 - 8.8 SCHS (HYDAC Part No. 602100) have to be ordered separately

Dimensions in millimeters

Note: for "M" Type block the 2-way directional valve is replaced with a plug



Dimensions are for general information only, all critical dimensions should be verified.

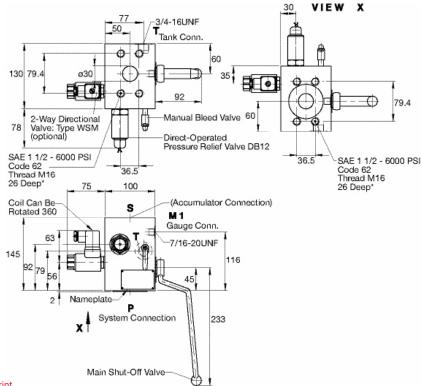
Safety & Shut-off Blocks HYDA

Dimensions SAF 32 M/E...F

Type	Approximate Weight			
Туре	kg	(lbs.)		
SAF 32 M	15.0	(33.1)		
SAF 32 E	15.4	(33.9)		

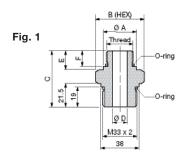
*Hexagonal socket head cap screws M16x55 - 8.8 SCHS (HYDAC Part No. 00601496) have to be ordered separately

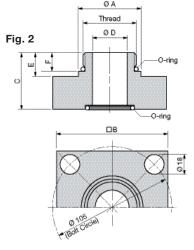
Dimensions in millimeters
Note: for "M" Type block the 2-way directional valve is replaced with a plug



Dimensions are for general information only, all critical dimensions should be verified by requesting a certified print.

S Adapters





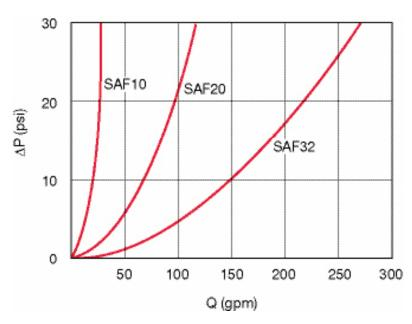
Type SAF	Accumulator Type	Adapter	Fig.	Thread	Α	В	С	D	Е	F
	SB330-Size 1 / SBO-Size 2 to 3.5	S 60	1	1 1/16-12 UN	32	41	55	14	19	15
	SBO-Size 1.4, 29 3.5 SK280-100mm bore	S 61	1	1 5/16-12 UN	38	41	55	20	19	15
SAF 10/20	SB330-Size 4 to 6 / SB600-Size 1 to 4	S 62	1	1 5/8-12 UN	48	66	57	23	19	15
	SB330/600-Size 10 to 54	S 63	1	1 7/8-12 UN	54	66	57	23	19	15
	SBO-Size 0.32 to 1.4	S 64	1	3/4-16 UNF	23	41	51	10	15	11
SAF 32	SB330-Size 4 to 6 / SB600-Size 1 to 4	S 620	2	1 5/8-12 UN	48	100	49	22	19	15
	SB330/600-Size 10 to 54	S 630	2	1 7/8-12 UN	54	100	49	30	19	15

Dimensions In millimeters Dimensions are for general information only, all critical dimensions should be verified.

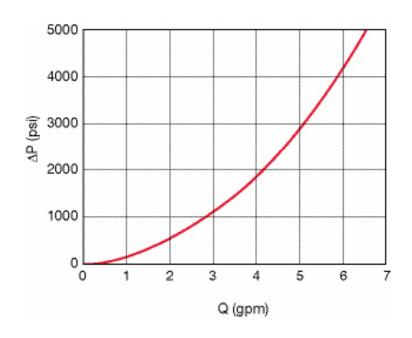
HYDAD Safety & Shut-off Blocks

Pressure Drop Charts

Through Main Shut-off Valve



Through Solenoid Valve



Safety & Shut-off Blocks - Spare Parts

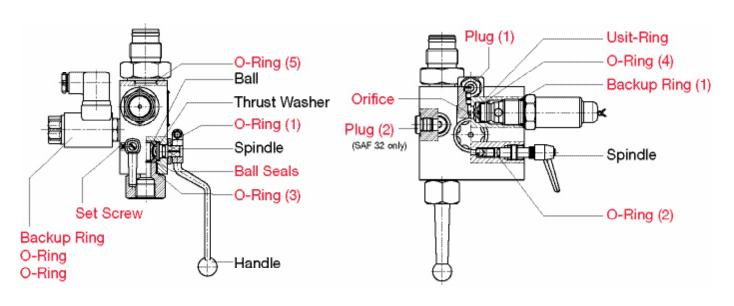
Seal Kits & Repair Kits

Repair Kits

Series	Part Number
SAF 10	3154715 (FPM)
SAF 20	3154716 (FPM)
SAF 32	3154717 (FPM)

Seal Kit (includes parts marked in red)

Series	Part Number		
SAF 10	3154712 (FPM)		
SAF 20	3154713 (FPM)		
SAF 32	3154714 (FPM)		



Dimensions for Spare Parts

Item	SAF 10	SAF 20	SAF 32
O-Ring (1)	10 x 2	15 x 2.5	20 x 3
O-Ring (2)	6 x 2	6 x 2	6 x 2
O-Ring (3)	21 x 2	34 x 2.5	53 x 2.5
O-Ring (4)	18 x 2	18 x 2	18 x 2
O-Ring (5)	29.7 x 2.8	29.7 x 2.8	37.2 x 3
Usit-ring	18.3 x 21.5 x 1	18.3 x 21.5 x 1	18.3 x 21.5 x 1
Backup Ring (1)	23.47 x 2.62	23.47 x 2.62	23.47 x 2.62
Plug (1)	7/16-20UNF	3/4-16UNF	3/4-16UNF
Plug (2)	N/A	N/A	G1/8

O-ring dimensions are in mm

Solenoid

2-way solenoid operated bleed valve (without coil)	Old 2SV5	New WSM
Normally Open (for SAFE16Y)	N/A	3055295
Normally Closed (for SAFE16Z)	N/A	3055276

Coil Kit for 2-way solenoid operated bleed valve	Old 2SV5	New WSM
24 V DC	715003	2083644
110 V AC	715033	2083645

For complete solenoid replacement, both the 2-way solenoid valve and the coil kit are required Note: 2SV5 coils and WSM coils are not interchangeable.

When replacing a 2SV5 with a WSM you must also replace the coil with the WSM design.

Spindle Manual Bleed Valve, Repair Kit

Consists of Spindle, Handle, Ball, O-Ring, and Set Screw Part No. 2115649 (FPM)

59