PITOT TUBES type L

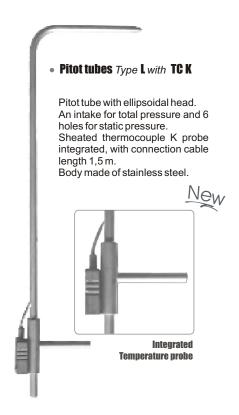
CE

KIMO offers a wide range of high-quality and accurate Pitot tubes, as per the AFNOR NFX 10-112 norm.

These Pitot tubes, when being connected to a differential column / or needle / or electronical manometer, can measure the dynamic pressure of a moving fluid in a duct, and then can deduct its air velocity in m/s and its airflow in m³/h.

These Pitot tubes are used in HVAC field, vacuum cleaning and pneumatical transport. They are mainly dedicated to measure hot and particle-charged air, and also high air velocity.

• Pitot tubes Type L Pitot tube with ellipsoidal head. An intake for total pressure and 6 holes for static pressure. Body made of stainless steel.



	Type L	Type L with TC K			
Norm	1	AFNOR NFX10-112. Annex 4 dated 14.9.77. This norm meets the requirements of the International Norm ISO 3966.			
Model	NPL curved with 6	NPL curved with ellipsoidal head			
Coefficient	1,0015				
Accuracy	More than 1 %, for a ± 10 °	More than 1 %, for a \pm 10 $^{\circ}$ alignment to the fluid flow.			
Quality	Hard stainless steel 4/4, as	Hard stainless steel 4/4, as per AFNOR / Z2.CDN.17.12.			
Operating temperature	From 0 to 600 °C in standard and up	From 0 to 600 °C in standard and up to 1000 °C in option (except Ø 3 mm).			
\wedge		locity or airflow measurement with a KIMO Pitot tube nen being carried out as per the NFX10-112 norm.			
7.3		alibration of the Pitot tube, in order exact coefficient.			

Pitot tubes Type L

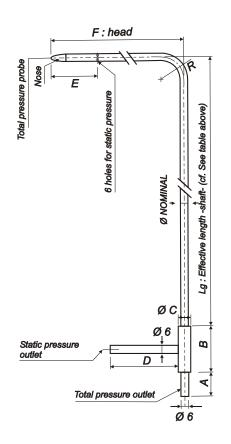
	Ref.	Length		
	TPL-03-100	100 mm		
Ø 3 mm	TPL-03-200	200 mm		
	TPL-03-300	300 mm		
	TPL-06-300	300 mm		
Ø 6 mm	TPL-06-500	500 mm		
	TPL-06-800	800 mm		
~ -	TPL-08-1000	1000 mm		
Ø 8 mm	TPL-08-1250	1250 mm		
	TPL-12-1500	1500 mm		
Ø 12 mm	TPL-12-2000	2000 mm		
	TPL-14-2500	2500 mm		
Ø 14 mm	TPL-14-3000	3000 mm		

Pitot tubes Type L with TC K

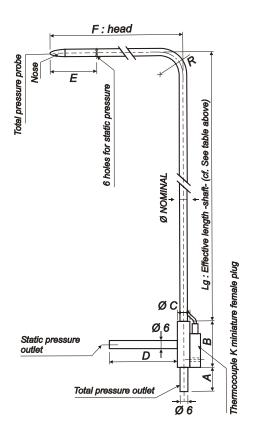
	Ref.	Length		
	TPL-03-100-T	100 mm		
Ø 3 mm	TPL-03-200-T	200 mm		
	TPL-03-300-T	300 mm		
	TPL-06-300-T	300 mm		
Ø 6 mm	TPL-06-500-T	500 mm		
	TPL-06-800-T	800 mm		
	TPL-08-1000-T	1000 mm		
Ø 8 mm	TPL-08-1250-T	1250 mm		
	TPL-12-1500-T	1500 mm		
Ø 12 mm	TPL-12-2000-T	2000 mm		
	TPL-14-2500-T	2500 mm		
Ø 14 mm	TPL-14-3000-T	3000 mm		

DESCRIPTION AND DIMENSIONS

Pitot tubes Type L



Pitot tubes Type L with TC K



	Α	В	ØС	D	E	F	R
Pitot tubes Ø 3 mm	17	32	10	30	25	48	9
Pitot tubes Ø 6 mm	25	40	10	45	48	96	18
Pitot tubes Ø 8 mm	25	40	10	45	64	128	24
Pitot tubes Ø 12 mm	25	50	16	60	96	192	36
Pitot tubes Ø 14 mm	25	50	16	60	112	224	42



The Pitot tube must be introduced perpendicularly into the duct, in several points pre-determined (see table "location of measuring points").

The head (ending with an ellipsoidal nose) must be maintained parallel and facing the flow.

The total pressure (+) catched by the nose, is connected to the + of the manometer

The static pressure (-) catched by the holes of the head, is connected to the - of the manometer.

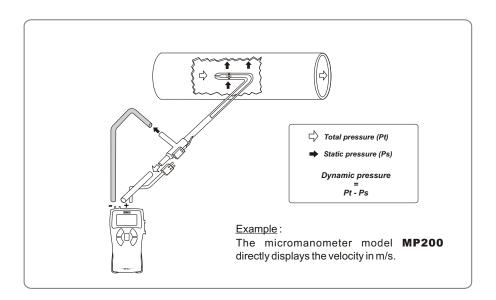
The connection cable of the thermocouple K probe is connected to the thermocouple K inlet of the manometer (only on the Pitot type L with TC K).

Then, the instrument can display the dynamic pressure, also named "velocity pressure".

The dynamic pressure corresponds to the difference between the total pressure and the static pressure:

Pd = Pt - Ps

Pitot tubes type L with TC K: direct reading of the velocity with or without temperature balancing on the micromanometers of Class 200 and 300.



With the dynamic pressure in mm H₂O or in Pa, we can calculate the air velocity in m/s, with the simplified BERNOULLI formula :

Or

V in m/s : **4,05** $\sqrt{\Delta P}$ in mmH2O

Formula to get the velocity, with temperature balancing of the airflow:

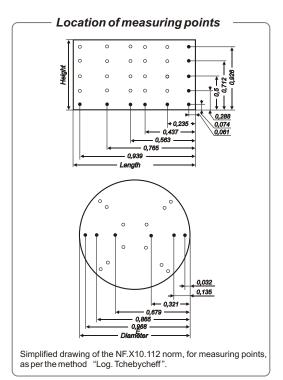
V in m/s = **K** x
$$\sqrt{\frac{574,2 \text{ } \theta + 156842,77}{Po}}$$
 x $\sqrt{\Delta P}$ in Pa

With:

Po = barometric pressure in Pa

 θ = temperature in °C

K = coefficient of the Pitot tube



OPTION

• TIG welding :

This option is recommended when using the Pitot tubes type L and S with TC K up to 1000°C, except for Pitot tubes Ø 3mm.

Connection glands made of nickel plated brass :

To install the Pitot tube in a fixed location.

PE 458 Ø 3 Ref: PE 458 Ø 6 PF 458 Ø 8



• Clamp made of stainless steel and cast iron :

Ref: KI-BF-6 Stainless steel clamp for Pitot tube Ø 3 and 6 mm. KI-BF-8 Stainless steel clamp for Pitot tube Ø 8 mm.

KI-BF-12-F Cast iron clamp for Pitot tube Ø 12 mm. **KI-BF-14-F** Cast iron clamp for Pitot tube Ø 14 mm.



Sliding connections with nipple, made of stainless steel of Teflon :

Ref: KI-RCC-3/14 Sliding connection cylindrical 1/4 gas with stainless steel nipple

for temperature probe or Pitot tube Ø 3 mm.

KI-RCCT-3/14 Sliding connection cylindrical 1/4 gaz with Teflon nipple

for temperature probe or Pitot tube Ø 3 mm.

Ref: KI-RCC-6/12 Sliding connection cylindrical ½ gas with stainless steel nipple for temperature probe or Pitot tube Ø 6 mm.

KI-RCCT-6/12 Sliding connection cylindrical ½ gas with Teflon nipple for temperature probe or Pitot tube Ø 6 mm. Sliding connection cylindrical ½ gas with stainless steel niple for temperature probe or Pitot tube Ø 8 mm. KI-RCC-8/12 KI-RCCT-8/12 Sliding connection cylindrical ½ gaz with Teflon nipple for temperature probe or Pitot tube Ø 8 mm. Sliding connection cylindrical ½ gaz with Teflon nipple for temperature probe or Pitot tube Ø 12 mm. KI-RCC-12/12 KI-RCCT-12/12 Sliding connection cylindrical ½ gaz with Teflon nipple for temperature probe or Pitot tube Ø 12 mm.

Sliding connection cylindrical ½ gaz with stainless steel nipple for temperature probe or Pitot tube Ø 14 mm. KI-RCC-14/12 KI-RCCT-14/12 Sliding connection cylindrical ½ gaz with Teflon nipple for temperature probe or Pitot tube Ø 14 mm.

Extension cable for thermocouple K class 1 :

CEK150M Length 1,50 m for temperature probe and Pitot tube, with miniature compensated male/male plug. Ref:

CEK150 Length 1,50 m for temperature probe with miniature compensated male/female plug. **CEK300** Length 3 m for temperature probe with miniature compensated male/female plug. **CEK500** Length 5 m for temperature probe with miniature compensated male/female plug.

• Rubber sealing caps: come in a 10-unit bag

1590/12 Ref: Full rubber sealing caps, Ø 8 to 12 mm, height 20 mm.

1590/17 Full rubber sealing caps, Ø 12 to 17 mm, height 25 mm. 1590/22 Full rubber sealing caps, Ø 17 à 22 mm, height 25 mm.

Caps: come in a 10-unit bag

GPN.U8B

Sealing caps (to seal holes in the duct) Ref: **GPN.U3B**

Ø 7,5 to 9,5 mm.

GPN.U5B Sealing caps (to seal holes in the duct)

Ø 9 to 11 mm.

Sealing caps (to seal holes in the duct) GPN.U6B Ø 10 to 11,5 mm.

Sealing caps (to seal holes in the duct)

Ø 11,5 to 13 mm.

GPN.U10B Sealing caps (to seal holes in the duct)

Ø 12,5 to 14,5 mm.

GPN.U12B Sealing caps (to seal holes in the duct)

Ø 14 to 16 mm.

GPN.U17B Sealing caps (to seal holes in the duct)

Ø 18,5 to 21 mm.

curved.

Ref: TC 5 X 8

Cristal tube Ø 5 X 8 mm for fixed Pitot tubes.

Flexible silicone tube Ø 4 X 7 mm Black or white for Pitot tubes.

• Straight Pitot tube type L and type L with TC K:

You can directly make the measurements by plonging this

Diameters and dimensions : same as the Pitot tube NPL

Feel free to contact KIMO for any special case, any special



• Tubes :

manufacturing.

tube into the air duct.

TS 4 X 7

Tel.: 040 / 8502320

Fax.: 040 / 8504114



Ref: TP GR 03

Graduation (mm) red-marked on the shaft :

TP GR 06 TP GR 08 TP GR 12 TP GR 14

For Pitot tubes Ø 3, 6, 8, 12, 14 mm.

