

MODEL AXITUB 4-500T 24 CL

PRODUCT DESCRIPTION

Tubular cased axial fan, NOVOVENT brand JET PIROS series, model AXITUB 4-500T 24.

Aluminium impellers, fitted with M.N.S. And S.N.C. Galvanized metal sheet frame. With inspection door on long cased units. Standard airfow: Motor to impeller.

Three phase motor IP55, electrical isolation class F.

Installation type CIRCULAR DUCT FAN



Specifications

MOTOR TECHNICAL INFORMATION

STANDARD APPLICATION

PRODUCT TECHNICAL DETAILS

Max Airflow	3.544,54	m3/h
Max St Pressure	222,40	Ра
Diameter	500	mm
Hub	170,00	
Hub ratio	0,304	
Pitch angle	24	0
Blade number	10	
Ballancing	Q2.5 DYNAMICALLY	
Impeller material		
Casing material	DX51D-Z	

D125/2009 ECODESIGN VALUES, ACCORDING TO D327/2011, AT IT'S MAXIMUM EFFICIENCY POINT

Airflow	0,63	m3/s			
Pressure 105,09					
Electrical Power 183,89					
η fan	35,83	%			
η TARGET 2015	29,03	%			
N'	44,17				
Ν	40,00				
C.M. A					
C.E.	STATIC				
S.R.	1,00				
V.S.D.	NO				

Mechanical Power	0,25	kW
Voltage	230/400V/~III/50Hz	
Rated voltage	230/400	V
Pole	4	
Rated speed	1430	rpm
Rated current	0,65/0,719	А
Rated torque	1,76	Nm
Breakdown torque	3,86	Nm
Locked rotor torque	3,69	Nm
Locked/nom. current	4,00	А
L/R amperes	0	A
No load current	0	А
Design	Ν	
Insulation class	F	
Service factor	1,00	
Duty cycle	S1	
Max ambient temp	45,00	°C
Max altitude	1.000,00	m
Motor size	71	
Motor shaft	14	mm
Efficiency	77,40	%
High Efficiency - IE2		

NOVOVENT reserves the right of change any design (including drawings, materials and specifications) and is the sole owner of the software development, not accepting mistakes that could happen because of a faulty installation or based on a non updated version of software. Information given on this data sheet is for this specific fan being highly recommended to refer and follow the project requirements and instructions. This data sheet has been printed on 03/05/2017 using software version 2017. Sound data are given under laboratory conditions and may differ from operation and mounting conditions. Use this sound data as a reference only. Drawings are for dimensional purposes only. Start currents are DOL for motors power below 4kW and above are Star Delta.



AXITUB 4-500T 24

PRODUCT DUTY POINT

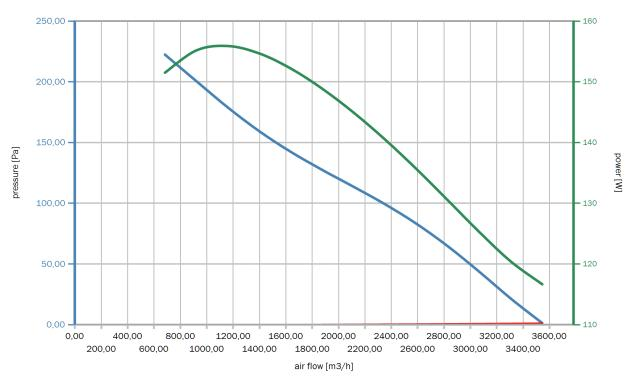
TECHNICAL REQUIRED SPECIFICATIONS

Temperature	20	°C	Temper	ature					20 °C	
Height over sea level	0	m	Height o	over sea	a level				0 m	
Air density	1,2046	kg/m3	Air dens	sity				1,204	16 kg,	/m3
Airflow	3.544,54	m3/h	Airflow					3.544,5	54 m3	3/h
Static Pressure	1,32	Ра	Pressur	e				1,3	32 Pa	l i
Dynamic Pressure	15,14	Ра								
Total Pressure	16,47	Ра								
Shaft Power	116,66	W						octa	ave ban	id (Hz)
MAX Thrust	5,95	Ν	63	125	250	500	1000	2000	4000	8000
Sound Power Level	86,7	db(A)	65,5	77,3	82,2	81,1	78,6	74,9	68,0	61,9
Sound Pressure Level at 3m	69,1	db(A)	48,0	59,8	64,7	63,6	61,1	57,3	50,5	44,3

PRODUCT CHART

Air density

1.2046 kg/m3



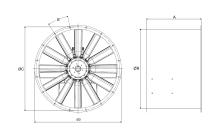
NOVOVENT reserves the right of change any design (including drawings, materials and specifications) and is the sole owner of the software development, not accepting mistakes that could happen because of a faulty installation or based on a non updated version of software. Information given on this data sheet is for this specific fan being highly recommended to refer and follow the project requirements and instructions. This data sheet has been printed on 03/05/2017 using software version 2017. Sound data are given under laboratory conditions and may differ from operation and mounting conditions. Use this sound data as a reference only. Drawings are for dimensional purposes only. Start currents are DOL for motors power below 4kW and above are Star Delta.

airflow vs static pressure

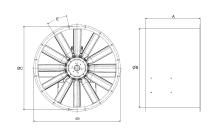
2/3



PRODUCT DIMENSIONS



PRODUCT DIMENSIONS



А	В	С	D	E	
400	510	552	588	13x30	
F	G	н	I	J	
0	0	0	0	0	
к	L	М	Ν		
0	0	0	0		
А	В	С	D	E	
225	510	552	588	13x30	
F	G	н	I	J	
420	0	0	0	0	
к	L	М	Ν		
0	0	0	0		

NOVOVENT reserves the right of change any design (including drawings, materials and specifications) and is the sole owner of the software development, not accepting mistakes that could happen because of a faulty installation or based on a non updated version of software. Information given on this data sheet is for this specific fan being highly recommended to refer and follow the project requirements and instructions. This data sheet has been printed on 03/05/2017 using software version 2017. Sound data are given under laboratory conditions and may differ from operation and mounting conditions. Use this sound data as a reference only. Drawings are for dimensional purposes only. Start currents are DOL for motors power below 4kW and above are Star Delta.