















Pour une meilleure compréhension de ces produits, merci de bien vouloir consulter notre site

www.torqueleader.com

et utiliser la fonction de Google translate Sur la page d'accueil



为便于您更好的用您的母语了 解这些产品,请访问

www.torqueleader.com

并使用主页上的 Google translate 翻译功能



Hogy ezen termékeket jobban megértése az Ön nyelvén, legyen kedves látogasson el a

www.torqueleader.com

és válassza a Google translate funkciót a honlapon



Per una migliore comprensione di questi prodotti nella vostra lingua, visitare il sito

www.torqueleader.com

e utilizzare la funzione Google translate sulla home page



Für ein besseres Verständnis dieser Produkte in Ihrer Sprache, besuchen Sie bitte

www.torqueleader.com

und verwenden Sie die Google translate -Funktion auf der Startseite



Dla lepszego zrozumienia tych produktów w swoim języku, odwiedź

www.torqueleader.com

i skorzystaj z funkcji Google translate na stronie głównej



Para uma melhor compreensão destes produtos no seu idioma, por favor visite

www.torqueleader.com

e use a função Google translate no topo da página



あなたの言語でこれらの製品の 理解を深めていただく為に、 www.torqueleader.com

のホームページ上の Google 翻訳 機能をお使い下さい。



เพื่อความเข้<mark>าใ</mark>จที่ดีขึ้นของ ผลิตภัณฑ์เหล่านี้ในภาษาของ คุณโปรดเข้าใปที่

www.torqueleader.com

และใช้ ฟังก์ชั่นการแปลภาษา ของ Google translate ซึ่ง จะขึ้นอยู่บันหน้าหลักของเว็บ



Para una mejor comprensión de estos productos en su idoma, por favor visite

www.torqueleader.com

y use la función de traducción Google translate en la pagina principal



Для лучшего понимания этих продуктов на Вашем языке, пожалуйста, посетите www.torqueleader.com

и использовать функцию Google translate на главной странице

For a better understanding of these products in your language, please visit www.torqueleader.com and use the Google translate function on the home page















TAKING THE RISK OUT OF TIGHTENING

Welcome to the 2014 Torqueleader catalogue, which has been designed to enable you to find products and information quickly.

The catalogue provides comprehensive information on our range of Torque Tools, Calibration & Repair Service and introduces the following new products to you:

Torcotronic Digital Wrench with Angle (see page 10)
 The addition of torque and angle measurement makes
 them suitable for an even wider range of applications





(see pages 13 -16)

We have redefined our range of Preset Torque Screwdrivers with 21st century ergonomics while retaining the quality, accuracy and durability that our reputation has been built on



Redefined Preset Torque Screwdrivers



(see page 47)

Following the successful launch of the CAPTURE System in 2013 we have expanded our range of Sensors with the addition of CS 5, CS 25, CS 100 and CS 500 models



We look forward to working with you in 2014 to ensure you have the right Torque Tool to meet your application.



Contents

Want to know more About Us, our Tool Mechanisms or how to use our Torque Tools...

You Tube

Watch our

Then watch our videos on www.youtube.com/torqueleader

Torque Measuring Tools



Torque Applying Tools



Torque Calibration Tools



Torque Special Projects



Torque Accessories





Technical Support



Want to know if you have the right tool for your Torque Application...



Then use our Tool Selector at www.torqueleader.com/tool-selector



Sales Hotline +44 (0) 1483 894 476

- Determine the torque of an already tightened nut or bolt
- Used in Research and Development, Quality Auditing and Production Improvement

Page 5-10



- Apply a known torque. There are two main types - Calibrated Scale tools and Preset tools
- Used for Production Processes Service and Repair

Page 11-42



- Check Torque Tools to ensure their accurate operation
- Used in Production Lines for daily tool checks and Calibration Laboratories for periodic tool calibration

Page 43-54



- Meet users' requirements and specifications
- Supplied either as Custom Manufactured Kits, Designed Tools or Private Labelling

Page 55-58



 Compatible with Torqueleader Wrenches and Screwdrivers Page 59-68



- Information on our Services, Quality Assurance and Standards
- Guide to calculating correct torque settings

Page 69-75



Five easy ways to help you make the right choice...

- Use our Tool Selector at www.torqueleader.com/tool-selector
- Visit our Knowledge Centre at www.torqueleader.com/knowledge-centre
- ✓ Watch our YouTube videos at www.youtube.com/torqueleader
- Email us your enquiry at salesandrepairs@torqueleader.co.uk
- Call us on +44 (0) 1483 894 476 and speak to one of our Sales Team





 Used to check torque settings in Research and Development, Inspection and Quality Control

 Used to apply torque in a Servicing or Production Environment



- Explanation of the three types of Quality Auditing Tests
- Torque Screwdrivers with dial
- Torque Wrenches with dial or digital readout



Types of Measuring Tools

These tools have a **dial** or **digital readout** and can be a Torque Screwdriver or Torque Wrench design. They enable the operator to read either directly from the dial or readout as the torque is applied.

The torque can be measured as it is applied (**Track mode**) or the maximum torque value can be recorded (**Peak mode**).

Three Quality Auditing Tests

Marking Test... used to verify the torque of a previously tightened fastener. This is done by making a clear mark on the surface of the nut, bolt or screw and continuing the mark onto the surface being clamped. This acts as a reference point. The fastener must then be untightened and then retightened until the marks are again in line. The torque value can then be read from the torque tool display.

Just Move Test... used to determine the torque setting of a previously tightened fastener. Using a torque measuring tool, a tightening torque is applied to the fastener until movement is just seen or felt. This torque is deemed to be a good indication of the original torque applied to the fastener.

Break Loose Test... used for checking the torque applied to a previously tightened fastener. Torque is applied in the direction that loosens the fastener, at the point the fastener breaks loose, the torque is recorded. This value is an indication of the torque at which the fastener was originally tightened. This value is typically 20-30% lower than the tightening torque.

Call +44 (0) 1483 894 476 to arrange a visit by one of our Technical Managers

For more information on...

- · Selecting the right tool Go to www.torqueleader.com/tool-selector
- Using our tools Visit www.youtube.com/torqueleader
- Price and availability Call our Sales Hotline +44 (0) 1483 894 476

TT Dial Measuring Torque Screwdrivers Torque range from 0.1 to 5 N.m

Versatile tools perfect for any manufacturing environment





Key Benefits

- Process conformity can be ensured by the ability of these tools to carry out the **Just Move** and **Loosening Tests**, made simple by their unique memory function
- Low risk of tool damage is ensured by the overload protection system that uses a unique positive contact mechanism
- Minimise tool investment with these flexible tools, which can efficiently measure in Metric and Imperial torque units in both directions
- Peace of mind is provided by a long tool life backed by a two year warranty and fast comprehensive calibration service

Order	r ← Calibrated Range ←									ISO 6789
Code	Model	ISO	لسلسنا	Imperial	لسيلسيا	Drive	k mm x	g	Accuracy	Class
017000	TT 50 SD	10-50 cN.m	2 cN.m	14-70 ozf∙in	2 ozf∙in	1/4	178	190	+/- 6%	1D
017400	TT 50 FH	10-50 cN.m	2 cN.m	14-70 ozf∙in	2 ozf∙in	⟨\\\frac{\\\\\\\\\\\\\\\\\\\\\\\\\\\\\\\\\\\\	178	190	+/- 6%	1D
017100	TT 100 SD	20-100 cN.m	5 cN.m	28-140 ozf·in	5 ozf∙in	1/ / ₄	178	190	+/- 6%	1D
017500	TT 100 FH	20-100 cN.m	5 cN.m	28-140 ozf·in	5 ozf∙in	\\\\\\\\\\\\\\\\\\\\\\\\\\\\\\\\\\\\\\	178	190	+/- 6%	1D
017200	TT 250 SD	50-250 cN.m	10 cN.m	4-20 lbf∙in	0.5 lbf·in	V 2	250	465	+/- 6%	1D
017600	TT 250 FH	50-250 cN.m	10 cN.m	4-20 lbf∙in	0.5 lbf·in	⟨¹½²⟩	250	465	+/- 6%	1D
017300	TT 500 SD	100-500 cN.m	20 cN.m	8-40 lbf∙in	1 lbf·in	1/4	250	465	+/- 6%	1D
017700	TT 500 FH	100-500 cN.m	20 cN.m	8-40 lbf·in	1 lbf∙in	⟨¹/₄⟩	250	465	+/- 6%	1D



Dial Measuring Torque WrenchesTorque range from 0.8 to 2000 N.m

Robust and versatile tools for Quality Auditing and Production







- These tools are suitable for use by operators of any skill level. The ease of use and robust design ensures years of dependable service
- Minimal risk of tool damage is ensured by the built in overload protection system
- Clockwise and anticlockwise measurement is possible with double ended ratchet as standard (except EDS versions)
- Clear indication is given when the target torque has been reached by the audio visual signal system (optional)



Models... ADS, BDS, CDS, DDS & EDS

Signal versions available. All ADS models are **EPA compliant**





Order		←	- Calibrated	d Range	→					ISO 6789		
Code	Model	ISO	lumbunt	Imperial	لسلسا	Drive	k mm >	kg	Accuracy	Class	Signal	EPA
010100	ADS 4	0.8-4.0 N.m	0.1 N.m	7-35 lbf·in	1 lbf·in	1/″	244	0.52	+/- 3%	1B	Х	1
010108	ADS 4 S	0.8-4.0 N.m	0.1 N.m	7-35 lbf∙in	1 lbf·in	1/″	244	0.52	+/- 3%	1B	1	1
010120	ADS 8	1.6-8.0 N.m	0.25 N.m	14-75 lbf∙in	1 lbf·in	1/″	244	0.52	+/- 3%	1B	Х	1
010128	ADS 8 S	1.6-8.0 N.m	0.25 N.m	14-75 lbf∙in	1 lbf·in	1/4"	244	0.52	+/- 3%	1B	1	1
010140	ADS 12 D	2.4-12 N.m	0.5 N.m	24-120 lbf·in	2 lbf·in	1/4"	244	0.52	+/- 3%	1B	Х	1
010148	ADS 12 DS	2.4-12 N.m	0.5 N.m	24-120 lbf·in	2 lbf·in	1/4"	244	0.52	+/- 3%	1B	1	1
010160	ADS 12 A	2.4-12 N.m	0.5 N.m	24-120 lbf·in	2 lbf·in	3/"	244	0.52	+/- 3%	1B	Х	1
010168	ADS 12 AS	2.4-12 N.m	0.5 N.m	24-120 lbf·in	2 lbf·in	3/"	244	0.52	+/- 3%	1B	1	1
010180	ADS 25	5-25 N.m	1 N.m	48-240 lbf∙in	10 lbf∙in	3/″	244	0.52	+/- 3%	1B	Х	1
010188	ADS 25 S	5-25 N.m	1 N.m	48-240 lbf∙in	10 lbf∙in	3/"	244	0.52	+/- 3%	1B	1	1
010200	ADS 25 F	5-25 N.m	1 N.m	4-20 lbf·ft	0.5 lbf·ft	3/"	244	0.52	+/- 3%	1B	Х	1
010208	ADS 25 FS	5-25 N.m	1 N.m	4-20 lbf·ft	0.5 lbf·ft	3/"	244	0.52	+/- 3%	1B	1	1
010220	ADS 40	8-40 N.m	1 N.m	72-360 lbf·in	10 lbf∙in	3/"	244	0.52	+/- 3%	1B	Х	1
010228	ADS 40 S	8-40 N.m	1 N.m	72-360 lbf·in	10 lbf∙in	3/8	244	0.52	+/- 3%	1B	1	1
010240	ADS 40 F	8-40 N.m	1 N.m	6-30 lbf·ft	1 lbf·ft	3/8	244	0.52	+/- 3%	1B	Х	1
010248	ADS 40 FS	8-40 N.m	1 N.m	6-30 lbf·ft	1 lbf·ft	3/8	244	0.52	+/- 3%	1B	1	1
010300	BDS 80 A	16-80 N.m	2 N.m	12-60 lbf·ft	1 lbf·ft	3/″	435	1.35	+/- 3%	1B	Х	Х
010380	BDS 80 AS	16-80 N.m	2 N.m	12-60 lbf·ft	1 lbf·ft	3/"	440	1.47	+/- 3%	1B	1	Х
010320	BDS 80 E	16-80 N.m	2 N.m	12-60 lbf·ft	1 lbf·ft	V ₂ "	435	1.36	+/- 3%	1B	Х	Х
010400	BDS 80 ES	16-80 N.m	2 N.m	12-60 lbf·ft	1 lbf·ft	1/2"	440	1.49	+/- 3%	1B	1	Х
010410	BDS 100 EF	20-100 N.m	2 N.m	14-70 lbf·ft	2 lbf·ft	1/2"	515	1.41	+/- 3%	1B	Х	Х
010415	BDS 100 E	20-100 N.m	2 N.m	168-840 lbf∙in	24 lbf·in	1/2"	515	1.41	+/- 3%	1B	Х	Х
010340	BDS 160	32-160 N.m	2.5 N.m	24-120 lbf·ft	2 lbf·ft	1/2"	515	1.41	+/- 3%	1B	Х	Х
010420	BDS 160 S	32-160 N.m	2.5 N.m	24-120 lbf·ft	2 lbf·ft	1/2"	520	1.54	+/- 3%	1B	1	Х
010360	BDS 200	40-200 N.m	5 N.m	30-160 lbf·ft	5 lbf·ft	1/2"	515	1.41	+/- 3%	1B	Х	Х
010440	BDS 200 S	40-200 N.m	5 N.m	30-160 lbf·ft	5 lbf·ft	V ₂ "	520	1.54	+/- 3%	1B	1	Х
010520	CDS 400 S	80-400 N.m	10 N.m	60-300 lbf·ft	10 lbf·ft	3/"	710	3.20	+/- 3%	1B	1	Х
010620	DDS 800 S	160-800 N.m	20 N.m	120-600 lbf·ft	20 lbf·ft	3/"	1000	4.90	+/- 3%	1B	1	Х
010700	EDS 1400 S	280-1400 N.m	25 N.m	200-1000 lbf·ft	25 lbf·ft	1″	2040	16.7	+/- 3%	1B	1	Х
010720	EDS 2000 S	400-2000 N.m	50 N.m	300-1500 lbf·ft	50 lbf·ft	T	2040	16.7	+/- 3%	1B	1	Х

Torcotronic Digital Torque Wrench with Angle Torque range from 10 to 350 N.m Want to know how to use this tool?

High accuracy tools with built in memory ideal for Quality Auditing and Production Applications





Key Benefits

- ▼ These tools help minimise rework and warranty costs by giving confidence that the tightening process is under control through their high accuracy of +/-1% of reading between 10% and 100% of full scale
- Versatile tools which integrate with 9x12 and 14x18 wrench fittings. Supplied with reversible ratchet as standard
- These tools are fast and efficient to use as the memory stores the audit data ready for download to analysis software
- Process traceability is achieved by the historic data storage and management features of easy to use PC software available in 11 languages
- Suitable for a broad range of applications due to torque and angle capability plus 5 memory modes





Introduction to Torque Applying Tools

- Used to apply a set torque to a fastener
- Will slip, break or click to signal to the operator when the set torque is reached



In this section...

- Explanation of the three different Torque Tool Mechanisms
- Preset tamperproof Screwdrivers and Wrenches
- Calibrated Scale Adjustable Screwdrivers and Wrenches

Types of Applying Tools

Preset Tools... ideal in environments that require the same torque to be applied to a fastener time after time. As these types of tools are tamper-proof they can be used by operators of any skill level. The tools must be set using a Calibration Analyser.

Calibrated Scale Tools... ideal for use in areas where a range of different torque settings need to be applied. These types of tools have a visible scale that allows the user to adjust them to their desired torque setting.

The principles underlying Torque Tool Mechanisms



Slipping Tools...Overtightening Impossible

When the preset torque value is reached, (as indicated by the dotted line in the graph) a mechanism in these tools cause the application of torque to cease and the tools slip free.



Breaking Tools...Overtightening Unlikely

When the preset torque value is reached, (as indicated by the dotted line in the graph) these tools break at a specific point along their length. The movement is approximately 20°.



Clicking Tools...Overtightening Possible

When the preset torque value is reached, (as indicated by the dotted line in the graph) the operator will hear a click and feel an impulse. The movement is approximately 3°.

Watch our Slip, Break & Click Mechanism video on www.youtube.com/torqueleader

For more information on...

- Selecting the right tool Go to www.torqueleader.com/tool-selector
- Using our tools Visit www.youtube.com/torqueleader
- Price and availability Call our Sales Hotline +44 (0) 1483 894 476





Torque range from 0.05 to 13.5 N.m

Redefined Preset Torque Screwdrivers



Industry Sectors

Manufacturing







More information on EPA compliant versions see page 15 or visit www.torqueleader.com

Slipping Mechanism Incorrect tightening is impossible



- Ergonomic design
- Quality
- Accuracy
- Durability

Key Benefits

- Accurate process control is ensured by eliminating under and over tightening due to the proven Torqueleader slipping technology
- Years of dependable service is provided by the robust design especially if regularly calibrated
- Calibration stickers can be easily applied to the purpose designed nose
- Increased production efficiency by reducing operator fatigue due to an ergonomic hand grip combined with a smooth tool reset action
- The 1/4" female hexagon TLS range proves versatile with a quick conversion to male square 1/4" drive by using a convertor (Order Code: **029200**)



Models in this range... Pro, ESD & Prime

Also available are One Way (O/W) clockwise torque and anti clockwise torque for Pro and ESD plus Clean Room (CRS) Class 100 versions

For order details... See pages 14-17



Different colour end caps available (**Pro & ESD Screwdrivers** only) to allow for easy identification of which tool is set to which torque value - see **pages 14-15** for details



Torque range from 0.05 to 13.5 N.m

Pro Preset Torque Screwdrivers





Key Benefits

- In addition to the main bullets on **page 13** the Pro 450 and 1350 models come with T-Bars as standard to assist with higher torque
- To allow for customisation and clear identification interchangeable coloured end caps are available in packs of four (Order Code: 065800)

Order		← Rang	ge					ISO 6789	
Code	Model	ISO	Imperial	Drive	k mm >	J g J	Repeatability	Class	T-Bar
O65400	Pro 25 FH	0.05 - 0.25 N.m	0.45 - 2.2 lbf.in	\(\frac{1/a^2}{4}\)	132	210	+/- 6%	2F	X
O65410	Pro 25 FH O/W	0.05 - 0.25 N.m	0.45 - 2.2 lbf.in	⟨¹½°⟩	132	224	+/- 6%	2F	X
O65500	Pro 150 FH	0.2 - 1.5 N.m	1.8 - 13 lbf.in	⟨ <u>¹/</u> "⟩	132	210	+/- 6%	2F	X
O65510	Pro 150 FH O/W	0.2 - 1.5 N.m	1.8 - 13 lbf.in	(1/4)	132	224	+/- 6%	2F	X
O65600	Pro 450 FH	0.5 - 4.5 N.m	4.5 - 40 lbf.in	⟨¹½″⟩	140	230	+/- 6%	2F	✓
O65610	Pro 450 FH O/W	0.5 - 4.5 N.m	4.5 - 40 lbf.in	⟨¹½"⟩	140	245	+/- 6%	2F	✓
O65700	Pro 1350 FH	2.5 - 13.5 N.m	22 - 120 lbf.in	⟨ <u>\</u> '' ₄ ⟩	140	230	+/- 6%	2F	✓
O65710	Pro 1350 FH O/W	2.5 - 13.5 N.m	22 - 120 lbf.in	⟨ <u>1/</u> "⟩	140	245	+/- 6%	2F	✓





Torque range from 0.05 to 13.5 N.m

ESD Preset Torque Screwdrivers





- In addition to the main bullets on **page 13** the ESD 450 and 1350 models come with T-Bars as standard to assist with higher torque
- ESD models are ideal for safe electronic component assembly as these are **EPA compliant**
- To allow for customisation and clear identification interchangeable coloured end caps are available in packs of four (Order Code: 065800)

Order		<mark>∢ Ran</mark> ç	ge 					ISO 6789	
Code	Model	ISO	Imperial	Drive	k mm x	J g J	Repeatability	Class	T-Bar
O65405	ESD 25 FH	0.05 - 0.25 N.m	0.45 - 2.2 lbf.in	$\langle \overline{V_4} \rangle$	132	210	+/- 6%	2F	×
O65415	ESD 25 FH O/W	0.05 - 0.25 N.m	0.45 - 2.2 lbf.in	\(\frac{1\frac{1}{4}}{4}\right\)	132	224	+/- 6%	2F	×
O65505	ESD 150 FH	0.2 - 1.5 N.m	1.8 - 13 lbf.in	⟨ <u>¼</u> ⟩	132	210	+/- 6%	2F	×
O65515	ESD 150 FH O/W	0.2 - 1.5 N.m	1.8 - 13 lbf.in	(1/4)	132	224	+/- 6%	2F	×
O65605	ESD 450 FH	0.5 - 4.5 N.m	4.5 - 40 lbf.in	⟨\ <u>\</u> '' ₄ ⟩	140	230	+/- 6%	2F	✓
O65615	ESD 450 FH O/W	0.5 - 4.5 N.m	4.5 - 40 lbf.in	⟨_4\\\	140	245	+/- 6%	2F	✓
O65705	ESD 1350 FH	2.5 - 13.5 N.m	22 - 120 lbf.in	⟨ <u>\</u> '' ₄ ⟩	140	230	+/- 6%	2F	1
O65715	ESD 1350 FH O/W	2.5 - 13.5 N.m	22 - 120 lbf.in	⟨_4\\\	140	245	+/- 6%	2F	1





Torque range from 0.2 to 4.5 N.m

Prime Preset Torque Screwdrivers



For Bits & Blades... see pages 64-66 or visit www.torqueleader.com









Key Benefits

- Prime is equally suited to undoing fasteners due to its One Way (O/W) action as standard
- ✓ Ideal for one off applications due to its competitive pricing. For more details contact the Sales Team on +44 (0) 1483 894 476

Order		∢ Range –					
Code	Model	ISO	Imperial	Drive	k mm 🔻	g	Repeatability
O65100	Prime 150 FH	0.2 - 1.5 N.m	1.8 - 13 lbf.in	⟨ <u>1/</u> °⟩	138	198	+/- 10%
O65200	Prime 450 FH	0.5 - 4.5 N.m	4.5 - 40 lbf.in	⟨¹½°⟩	138	198	+/- 10%



TLS Preset Clean Room Torque Screwdrivers Torque range from 0.04 to 13.6 N.m Want to know to use this to

Clean Room (CRS) Class 100



Industry Sectors

Manufacturing











Key Benefits

- These tools are designed to protect precision products from contamination during assembly. They are designed specifically for use in Clean Rooms by utilising suitable surface treatments and incorporating high performance seals in their design
- Operator fatigue is minimised by the soft reset action of the tool
- Complete control of the tightening process is achieved by eliminating both under and over tightening as these tools incorporate Torqueleader's slipping mechanism
- Suitable for use by operators of any skill level, as these tools will repeatedly deliver the set torque without the need for operator intervention due to the tamper-proof design

Order	or Range ────────────────────────────────────										
Code	Model	ISO	Imperial	Drive	k mm 🛪	J g J	Repeatability	Class	Colour		
015089	CRS 100-0022 FH	4-22 cN.m	6-32 ozf∙in	(1/4)	104	072	+/- 6%	2F	Grey		
015209	CRS 100-0135 FH	10-135 cN.m	0.9-12 lbf·in	⟨½²⟩	111	210	+/- 6%	2F	Grey		
015609	CRS 100-0406 FH	50-400 cN.m	4.4-36 lbf·in	⟨½²⟩	127	280	+/- 6%	2F	Grey		
015939	CRS 100-1360 FH	2.5-13.6 N.m	22-120 lbf·in	⟨ <u>1/</u> ^a / ₄ ⟩	137	325	+/- 6%	2F	Grey		



ESD Electric Torque ScrewdriversTorque range from 0.05 to 4.40 N.m

Ideal for use in high volume production environments



- Maximises productivity by keeping downtime to a minimum, these tools are designed to last as they are constructed from durable robust materials
- Allows the operator to work effectively and safely as these tools are comfortable to use due to their ergonomic design. This can be further enhanced by pairing the driver with a tool weight balancer or torque reaction arm
- The EF and K series drivers help minimise rework and scrap by delivering controlled repeatable torque through features like 'slow start' mode which minimises cross threading
- Ensures the quality of plastic assembly tightening by combating joint relaxation through use of the 'double hit' repeat torque mode

Models...

EF 120 & K 450 Series

To be used in conjunction with STC 30+ Controller (Order Code: **090000**)

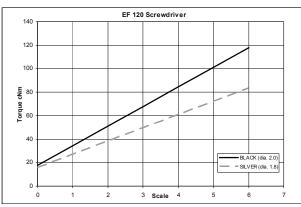


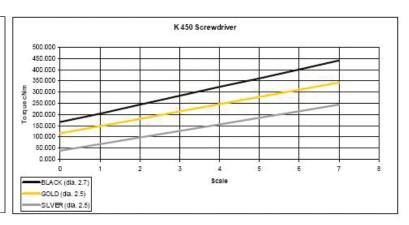


Details of Power Bits... see page 64 or visit www.torqueleader.com

Become productive quickly as these tools are simple to set up, requiring minimal operator training due to their easy to use design Maximises the production yields of electronic assemblies as these tools protect the assembly from static shocks due to their ESD compliance

Torque Reference Graphs





- These graphs should be used as a guide for setting the appropriate Electric Torque Screwdriver
- The Screwdriver has a torque scale on the Torque Adjustment Collar showing reference numbers. These numbers determine the approximate torque setting for the spring type (colour) being used

Order		← Range	→	RI	PM				
Code	Model	ISO	Imperial	Hi	Low	Drive	J g J	EPA D	CE
090010	EF 120	5-115 cN.m	0.5-10 lbf·in	700	460	\(\frac{\sqrt{a}}{a}\)	311	1	1
090150	K 450	30-440 cN.m	2.5-40 lbf·in	550	330	\(\frac{1/a}{a}\)	595	1	1
090000	STC 30+ Controller	-	-	-	-	-	950	-	1

Ergo Quickset Adjustable Torque Screwdrivers Torque range from 0.08 to 9 N.m

Compact **EPA compliant** ergonomic tools using Slipping Technology

Industry Sectors

Maintenance & Repair







Consumer

Can be supplied as part of a **Service Repair Kit...** call our Sales Team to discuss +44 (0) 1483 894 476



- Quickset screwdrivers achieve accurate torque application by eliminating both under and over tightening using Torqueleader's proven slipping technology. This enables any user to deliver the correct torque with confidence regardless of task and operator skill level
- Fast and accurate to set, using the quick and clear to read micrometer style setting scale
- A single tool can cover a broad variety of applications due to its wide torque range

- Long service life is provided through the durable design utilising hard wearing materials such as stainless steel and aluminium
- Ideal for safe electronic component assembly as this tool is **EPA compliant** for use in Electrostatically Sensitive Areas
- Reduces operator fatigue due to a specially designed ergonomic hand grip combined with a smooth tool reset action



Models...

All models available with either 1/4" Square Drive (SD) or 1/4" Female Hex (FH) Drive







Optional Lock On T-Bar for larger models of screwdriver, provides extra leverage when required

(Order Code: **P29530**)

Order		← Calibrated	Range					ISO 6789	Adjusting	
Code	Model	Range	لسلسنا	Drive	k mm x	J g J	Accuracy	Class	Lock Colour	EPA EPA
060700	QSN 40 FH	8-40 cN.m	1 cN.m	⟨ <u>1/</u> a⟩	159	124	+/- 6%	2D	Blue	1
060900	QSN 40 SD	8-40 cN.m	1 cN.m	1/4	159	124	+/- 6%	2D	Blue	1
060740	QSA 60 FH	12-60 ozf.in	1 ozf.in	⟨¹¼²⟩	159	124	+/- 6%	2D	Gold	1
060940	QSA 60 SD	12-60 ozf.in	1 ozf.in	1/4	159	124	+/- 6%	2D	Gold	1
060720	QSA 4 FH	0.8-4 lbf.in	0.1 lbf.in	⟨¹ <u>/</u> "⟩	159	124	+/- 6%	2D	Red	1
060920	QSA 4 SD	0.8-4 lbf.in	0.1 lbf.in	1/4	159	124	+/- 6%	2D	Red	1
060100	QSN 120 FH	20-120 cN.m	1 cN.m	⟨¹½°⟩	183	230	+/- 6%	2D	Blue	1
060200	QSN 120 SD	20-120 cN.m	1 cN.m	1/4	183	230	+/- 6%	2D	Blue	1
060140	QSA 160 FH	20-160 ozf.in	1 ozf.in	⟨¹½″⟩	183	230	+/- 6%	2D	Blue	1
060240	QSA 160 SD	20-160 ozf.in	1 ozf.in	1/4	183	230	+/- 6%	2D	Blue	1
060120	QSA 12 FH	2-12 lbf.in	0.1 lbf.in	⟨¹½″⟩	183	230	+/- 6%	2D	Grey	1
060220	QSA 12 SD	2-12 lbf.in	0.1 lbf.in	1/4	183	230	+/- 6%	2D	Grey	1
060300	QSN 600 FH	1-6 N.m	0.1 N.m	⟨¹½°⟩	196	335	+/- 6%	2D	Red	1
060400	QSN 600 SD	1-6 N.m	0.1 N.m	1/4	196	335	+/- 6%	2D	Red	1
060320	QSA 50 FH	10-50 lbf.in	1 lbf.in	⟨¹ <u>/</u> 4⟩	196	335	+/- 6%	2D	Red	1
060420	QSA 50 SD	10-50 lbf.in	1 lbf.in	1/4	196	335	+/- 6%	2D	Red	1
060500	QSN 900 FH	4-9 N.m	0.1 N.m	⟨¹¼²⟩	196	335	+/- 6%	2D	Green	1
060600	QSN 900 SD	4-9 N.m	0.1 N.m	1/4	196	335	+/- 6%	2D	Green	1
060520	QSA 80 FH	30-80 lbf.in	1 lbf.in	⟨¹ <u>/</u> ″⟩	196	335	+/- 6%	2D	Green	1
060620	QSA 80 SD	30-80 lbf.in	1 lbf.in	1/4	196	335	+/- 6%	2D	Green	1

Quickset Adjustable Torque Screwdrivers Torque range from 0.2 to 9 N.m

Calibrated scale tools using Slipping Technology to eliminate under and over tightening



- Quickset screwdrivers achieve accurate torque application by eliminating both under and over tightening using Torqueleader's proven slipping technology. This enables any user to deliver the correct torque with confidence regardless of task and operator skill level
- Fast and accurate to set, using the quick and clear to read micrometer style setting scale
- A single tool can cover a broad variety of applications due to its wide torque range
- Long service life is provided through the durable design utilising hard wearing materials such as stainless steel and aluminium
- Optional Lock On T-Bar for larger models of screwdriver, provides extra leverage when required (Order Code: P29530)



Models...

Quickset (ISO & Imperial Scales)

All models available with either 1/4" Square Drive (SD) or 1/4" Female Hex (FH) Drive





Details of Accessories... see pages 63-64 or visit www.torqueleader.com



Order		Calibrated I	Range					ISO 6789	
Code	Model	Range	لستلستا	Drive	k mm >	J g J	Accuracy	Class	Colour
016000	Quickset Minor Metric SD	20-120 cN.m	1 cN.m	1/4	160	158	+/- 6%	2D	Black
016040	Quickset Minor Metric FH	20-120 cN.m	1 cN.m	\(\frac{1/a}{4}\)	169	165	+/- 6%	2D	Black
016020	Quickset Minor Imp SD	20-120 ozf.in	1 ozf.in	V	160	158	+/- 6%	2D	Black
016060	Quickset Minor Imp FH	20-120 ozf.in	1 ozf.in	\\\\\\\\\\\\\\\\\\\\\\\\\\\\\\\\\\\\\\	169	165	+/- 6%	2D	Black
016080	Quickset Minor lbf.in SD	2-12 lbf.in	0.1 lbf.in	1/4	160	158	+/- 6%	2D	Grey
016070	Quickset Minor lbf.in FH	2-12 lbf.in	0.1 lbf.in	⟨ <u>¼</u> °⟩	169	165	+/- 6%	2D	Grey
016100	Quickset 6 SD	1-6 N.m	0.1 N.m	1/4	222	340	+/- 6%	2D	Red
016500	Quickset 6 FH	1-6 N.m	0.1 N.m	⟨¹½″⟩	184	335	+/- 6%	2D	Red
016200	Quickset 50 SD	5-50 lbf.in	1 lbf.in	1/4	222	340	+/- 6%	2D	Red
016600	Quickset 50 FH	5-50 lbf.in	1 lbf.in	⟨ <u>1</u> / ₄ '⟩	184	335	+/- 6%	2D	Red
016300	Quickset 9 SD	4-9 N.m	0.1 N.m	1 /4	222	340	+/- 6%	2D	Green
016700	Quickset 9 FH	4-9 N.m	0.1 N.m	⟨¹½″⟩	184	335	+/- 6%	2D	Green
016400	Quickset 80 SD	30-80 lbf.in	1 lbf.in	1/4	222	340	+/- 6%	2D	Green
016800	Quickset 80 FH	30-80 lbf.in	1 lbf.in	⟨¹ <u>/</u> °⟩	184	335	+/- 6%	2D	Green

Dual Scale Quickset Screwdrivers Available:

Order		←	- Calibrated	Range	\					ISO 678	a
Code	Model	ISO	لسلسنا	Imperial	لستلستا	Drive	k mm 🛪	g	Accuracy	Class	Colour
016010	Quickset Minor DS	20-120 cN.m	1 cN.m	20-120 ozf.in	1 ozf.in	1//	160	158	+/- 6%	2D	Black
016150	Quickset 6 DS	1-6 N.m	0.1 N.m	5-50 lbf.in	1 lbf.in	V///	169	340	+/- 6%	2D	Red

TSN & TSP Preset Slipping Torque Wrenches Torque range from 1 to 125 N.m

Tools which eliminate under and over tightening in Production



- Accurate process control is ensured by eliminating under and over tightening due to the proven Torqueleader slipping technology regardless of operator's hand position
- Reduces the likelihood of warranty and rework by assuring process control through accurate and repeatable torque setting due to its tamper-proof adjusting system
- Process control can be further enhanced by using the Switch Operated Signal Torque versions (Sw) to confirm the correct torque has been applied to a particular fastener (see pages 28-29)
- Long tool service life is ensured by the robust design that is guaranteed by a two year warranty
- **EPA Compliant** for use in Electrostatically Sensitive Applications see table for details



Models... TSP 5 & 10, TSN 25, 55 & 125

TSN 25 versions comes either with 1/4" or 3/8" Drive





Details of Sockets... see page 63 or visit www.torqueleader.com



Order		← Re	ange					ISO 6789	EPA EPA
Code	Model	ISO	Imperial	Drive	k mm x	kg	Repeatability	Class	EPA
056090	TSP 5	1-5 N.m	10-45 lbf.in	1/4	185	0.19	+/- 6%	2C	1
056100	TSP 10	2-10 N.m	20-90 lbf.in	1/4	185	0.19	+/- 6%	2C	1
011017	TSN 25 D	5-25 N.m	4-18 lbf.ft	1/4	216	0.34	+/- 4%	2C	✓
011019	TSN 25 A	5-25 N.m	4-18 lbf.ft	3/"	216	0.34	+/- 4%	2C	1
011035	TSN 55	15-55 N.m	10-40 lbf.ft	3 /8	324	0.80	+/- 4%	2C	Х
011055	TSN 125	40-125 N.m	30-90 lbf.ft	<u>V</u>	460	1.36	+/- 4%	2C	Х

Slipping Wrenches with Through Hole Spindles Torque range from 1 to 125 N.m Want to know how to use this tool?

Designed for Pin Fastening Systems, which cannot be gripped in the conventional manner





Key Benefits

- Accurate tightening of blind fasteners such as HI-LITE®, AERO-LITE® and VERI-LITE® can be achieved with this innovative range of Through Hole Spindle Slipping Wrenches
- Accurate process control is ensured by eliminating under and over tightening due to the proven Torqueleader slipping technology, regardless of the operator's hand position
- Reduces the likelihood of warranty and rework by assuring process control through accurate and repeatable torque setting due to the tamper-proof adjusting system
- Long tool service life is ensured by the tool's robust design that is guaranteed by a two year warranty

Order		Rai	nge		Hole Diamete	er			ISO 6789
Code	Model	ISO	Imperial	Drive	k mm >	k mm 🛪	kg	Repeatability	Class
056092	TSP 5	1-5 N.m	10-45 lbf.in	1 /4	3	185	0.19	+/- 6%	2C
056102	TSP 10	2-10 N.m	20-90 lbf.in	1 /4	3	185	0.19	+/- 6%	2C
011019B17530	TSN 25 A	5-25 N.m	4-18 lbf.ft	%	4	216	0.34	+/- 4%	2C
011019B17531	TSN 25 A	5-25 N.m	4-18 lbf.ft	3%	5	216	0.34	+/- 4%	2C
011019B22550	TSN 25 A	5-25 N.m	4-18 lbf.ft	%	6	216	0.34	+/- 4%	2C
011035B22490	TSN 55	15-55 N.m	10-40 lbf.ft	3/″	6	324	0.80	+/- 4%	2C
011055B22520	TSN 125	40-125 N.m	30-90 lbf.ft	1/2	8	460	1.36	+/- 4%	2C



50V Insulated Preset Torque Wrenches Torque range from 0.4 to 25 N.m

Tools which eliminate the risk of incorrect tightening where safety is important



Industry Sectors

Manufacturing





For appropriate Accessories...contact us on +44 (0) 1483 894 476



Key Benefits

- These wrenches are designed to minimise the possibility of incorrect tightening in low voltage applications up to 50V as these tools incorporate either Torqueleader's breaking or slipping mechanism
- The small and compact design combined with the totally insulated body is ideal for use in restricted space where there are electrically live components



Order ← Range ← Pange									
Code	Model	ISO	Imperial	Drive	k mm 🛪	, kg	Repeatability		
011108	TBN 2 50V	0.4-2 N.m	3.5-18 lbf.in	V <u>"</u>	105	0.17	+/- 6%		
011208	TBN 10 50V	1-10 N.m	9-89 lbf.in	V <u>"</u>	105	0.17	+/- 6%		
011062	TSN 25 D 50V	5-25 N.m	4-18 lbf.ft	V <u>"</u>	220	0.40	+/- 4%		
011072	TSN 25 A 50V	5-25 N.m	4-18 lbf.ft	3/"	220	0.40	+/- 4%		



Switch Operated Signal Torque Wrenches Torque range from 0.4 to 200 N.m

Designed to provide fail safe tightening



- These wrenches give complete confidence that the tightening process has been performed by validating that the torque wrenches have operated. Upon each successful activation of the wrenches a signal is sent which can be used to control production flow or count completed tightenings
- Cost effective solution as these tools can be integrated into most Production Lines as the output signal is simply a switch opening and closing
- Suitable for use by operators of any skill level as the chance of under or over tightening is reduced or eliminated as these tools incorporate either the Torqueleader breaking or slipping mechanism
- A Signal Delay Unit (SDU) can be used to reduce the risk of missing wrench activations by extending the time of the signal output

Models...

TSP, TSN & TBN ranges

Switch Operated Signal Torque Wrenches (Sw) are supplied complete with switch and cable





- Two types of cables are available either a 5 metre, straight cable (Order Code: D94402) or a 1.5 metre coiled cable (Order Code: D94406)
- Universal Switch Module (as seen above Order Code: **B25900**) is connected via cable to the Production Line Control System

Order	← Range							ISO 6789
Code	Model	ISO	Imperial	Drive	k mm* >	↓ kg ↓	Repeatability	Class
056093	TSP 5 Sw	1-5 N.m	10-45 lbf.in	V ₄ "	335	0.53	+/- 6%	2C
056103	TSP 10 Sw	2-10 N.m	20-90 lbf.in	V ₄ "	335	0.53	+/- 6%	2C
011003	TSN 25 D Sw	5-25 N.m	4-18 lbf.ft	V ″	366	0.68	+/- 4%	2C
011013	TSN 25 A Sw	5-25 N.m	4-18 lbf.ft	3/8	366	0.68	+/- 4%	2C
011033	TSN 55 Sw	15-55 N.m	10-40 lbf.ft	3/8	474	1.14	+/- 4%	2C
011053	TSN 125 Sw	40-125 N.m	30-90 lbf.ft	V ₂ "	610	1.70	+/- 4%	2C
011103	TBN 2 Sw	0.4-2 N.m	3.5-18 lbf.in	Captive Pin	255	0.45	+/- 6%	2C
011113	TBN 2 G Sw	0.4-2 N.m	3.5-18 lbf.in	9x 12	133	0.13	+/- 6%	2C
011203	TBN 10 Sw	1-10 N.m	9-89 lbf.in	Captive Pin	255	0.47	+/- 6%	2C
011213	TBN 10 G Sw	1-10 N.m	9-89 lbf.in	9x 12	133	0.15	+/- 6%	2C
050003	TBN 25 Sw	5-25 N.m	4-18 lbf.ft	16	415	0.75	+/- 4%	2C
050013	TBN 25 G Sw	5-25 N.m	4-18 lbf.ft	9x 12	415	0.75	+/- 4%	2C
050103	TBN 65 Sw	10-65 N.m	7-48 lbf.ft	16	452	1.09	+/- 4%	2C
050113	TBN 65 G Sw	10-65 N.m	7-48 lbf.ft	9x 12	452	1.09	+/- 4%	2C
050203	TBN 135 Sw	27-135 N.m	18-100 lbf.ft	0	558	1.68	+/- 4%	2C
050213	TBN 135 G Sw	27-135 N.m	18-100 lbf.ft	9x 12	558	1.68	+/- 4%	2C
050303	TBN 200 Sw	40-200 N.m	29-147 lbf.ft	16	670	1.74	+/- 4%	2C
050313	TBN 200 G Sw	40-200 N.m	29-147 lbf.ft	14x 18	670	1.74	+/- 4%	2C

TBN Preset Breaking Torque Wrenches Torque range from 0.4 to 200 N.m

Robust Production tools which reduce the chance of over tightening and are compatible with interchangeable end fittings



- These wrenches improve control of the fastening process by reducing the risk of both under and over tightening. This is achieved by Torqueleader's unique breaking mechanism, which gives the operator more time to react once the target torque is reached
- Maximises productivity in restricted space applications through their compact slimline design
- Helps maintain production output by minimising operator fatigue through the ergonomic design

- Minimises tool replacement and downtime costs through a long lasting durable design proven by Torqueleader's rigorous lifecycle testing process
- Process control can be further enhanced by using the Switch Operated Signal Torque versions (Sw) to confirm the correct torque has been applied to a particular fastener (see pages 28-29)
- TBN 2 and 10 Wrenches will be supplied with a Calibration Certificate when ordered with an attached end fitting



Models... TBN 2, 10, 25, 65, 135 & 200

Rectangular fitting version also available





Details of End Fittings... see pages 60 & 62 or visit www.torqueleader.com



Order		← Ra	nge					ISO 6789	EPA
Code	Model	ISO	Imperial	Drive	k mm 🛪	kg	Repeatability	Class	EPA
011100	TBN 2	0.4-2 N.m	3.5-18 lbf.in	Captive Pin	105	0.11	+/- 6%	2C	1
011110	TBN 2 G	0.4-2 N.m	3.5-18 lbf.in	9x 12	133	0.13	+/- 6%	2C	1
011200	TBN 10	1-10 N.m	9-89 lbf.in	Captive Pin	105	0.13	+/- 6%	2C	1
011210	TBN 10 G	1-10 N.m	9-89 lbf.in	9x 12	133	0.15	+/- 6%	2C	✓
050000	TBN 25	5-25 N.m	4-18 lbf.ft	0	265	0.41	+/- 4%	2C	Х
050010	TBN 25 G	5-25 N.m	4-18 lbf.ft	9× 12	265	0.41	+/- 4%	2C	Х
050100	TBN 65	10-65 N.m	7-48 lbf.ft	6	302	0.75	+/- 4%	2C	Х
050110	TBN 65 G	10-65 N.m	7-48 lbf.ft	9x 12	302	0.75	+/- 4%	2C	Х
050200	TBN 135	27-135 N.m	18-100 lbf.ft	0	408	1.03	+/- 4%	2C	Х
050210	TBN 135 G	27-135 N.m	18-100 lbf.ft	9x 12	408	1.03	+/- 4%	2C	Х
050300	TBN 200	40-200 N.m	29-147 lbf.ft	6	520	1.40	+/- 4%	2C	Х
050310	TBN 200 G	40-200 N.m	29-147 lbf.ft	14x 18	520	1.40	+/- 4%	2C	Х

TCP Production Clicker Torque Wrenches Torque range from 2 to 200 N.m

Production tools which can be used with a range of interchangeable end fittings





Key Benefits

- These preset wrenches ensure good tightening process control as unauthorised adjustment is prevented by its tamper-proof design
- Long service life is ensured by the robust design which utilises the highest quality materials. All are backed by a two year warranty
- The versatile design allows the use of a range of end fittings and ratchets for multiple industrial applications

Order	order ← Range ← Pange							ISO 6789
Code	Model	ISO	Imperial	Drive	k mm 🛪	kg	Repeatability	Class
024420	TCP 25 S	2-25 N.m	2-19 lbf.ft	10	180	0.21	+/- 4%	2C
024430	TCP 25 G	2-25 N.m	2-19 lbf.ft	9x 12	180	0.21	+/- 4%	2C
024440	TCP 50 S	5-50 N.m	5-37.5 lbf.ft	10	240	0.27	+/- 4%	2C
024450	TCP 50 G	5-50 N.m	5-37.5 lbf.ft	9× 12	240	0.27	+/- 4%	2C
024460	TCP 85 S	15-85 N.m	10-75 lbf.ft	10	320	0.34	+/- 4%	2C
024470	TCP 85 G	15-85 N.m	10-75 lbf.ft	9x 12	320	0.34	+/- 4%	2C
024480	TCP 200 S	20-200 N.m	20-150 lbf.ft	10	400	0.75	+/- 4%	2C
024490	TCP 200 G	20-200 N.m	20-150 lbf.ft	14 ^x 18	400	0.75	+/- 4%	2C



TSC Adjustable Slipping Torque Wrenches Torque range from 1 to 10 N.m

Compact and lightweight tools which eliminate over tightening in a wide range of applications





Key Benefits

- These wrenches improve control of the fastening process by eliminating the risk of incorrect tightening. This is achieved by Torqueleader's unique slipping mechanism
- Helps maintain production output by minimising operator fatigue through the tool's ergonomic design
- Maximises productivity in restricted space through its compact slimline design
- Minimises tool replacement and downtime costs, through a long lasting durable design proven by Torqueleader's rigorous lifecycle testing process
- **EPA Compliant** for use in Electrostatically Sensitive Applications

Order	Calibrated Range → → October 2018 → Calibrated Range → October 2018 → October 20								EPA .
Code	Model	Range	ليتتلينينا	Drive	k mm x	g	Accuracy	ISO 6789 Class	EPA
056020	TSC 5	1-5 N.m	0.05 N.m	1 /4	195	235	+/- 6%	2A	1
056040	TSC 10	2-10 N.m	0.1 N.m	V <u>"</u>	195	235	+/- 6%	2A	1
056060	TSC 45	10-45 lbf.in	0.5 lbf.in	V <u>"</u>	195	235	+/- 6%	2A	1
056080	TSC 90	20-90 lbf.in	1.0 lbf.in	V /4	195	235	+/- 6%	2A	1



ATB Adjustable Breaking Torque Wrenches Torque range from 0.5 to 10 N.m

Calibrated scale tools engineered to reduce the risk of under and over tightening in Production, Service and Repair



- Compact design allows easy access where space is restricted
- Offers improved control of the tightening process by reducing the risk of under and over tightening. This is achieved by Torqueleader's unique breaking mechanism that allows the operator more time to react once the target torque is achieved
- **EPA Compliant** for use in Electrostatically Sensitive Applications see table for details

- Versatile tools ideal for Maintenance & Repair applications where a range of torques can be applied quickly and easily to a variety of fasteners and connectors
- Reduces the likelihood of warranty and rework by assuring process control through accurate and repeatable torque application
- Fast and accurate to set using the quick and clear to read micrometer style setting scale



Models... ATB 2.5, 5 & 10

N.m or lbf.in versions come with either an 8 mm spigot or a rectangular fitting





Details of Accessories... see pages 61 & 63 or visit www.torqueleader.com



Order Code	Model	√ ISO	Ca	librated Range -	اسلسا	Drive	k mm x	, ka	Accuracy	ISO 6789 Class	EPA
050520	ATB 2.5	50-250 cN.m	1.25 cN.m	-	-	8	190	0.24	+/- 6%	2A	1
050525	ATB 2.5	-	-	4.5-22.5 lbf·in	0.1 lbf.in	8	190	0.24	+/- 6%	2A	1
050527	ATB 2.5 G	50-250 cN.m	1.25 cN.m	-	-	9x 12	192	0.27	+/- 6%	2A	✓
050532	ATB 2.5 G	-	-	4.5-22.5 lbf.in	0.1 lbf.in	9x 12	192	0.27	+/- 6%	2A	✓
050500	ATB 5	1-5 N.m	0.025 N.m	-	-	8	220	0.29	+/- 6%	2A	1
050505	ATB 5	-	-	10-45 lbf·in	0.25 lbf.in	8	220	0.29	+/- 6%	2A	1
050507	ATB 5 G	1-5 N.m	0.025 N.m	-	-	9x 12	230	0.29	+/- 6%	2A	1
050512	ATB 5 G	-	-	10-45 lbf∙in	0.25 lbf.in	9x 12	230	0.29	+/- 6%	2A	1
050550	ATB 10	2-10 N.m	0.05 N.m	-	-	8	220	0.30	+/- 6%	2A	1
050555	ATB 10	-	-	20-90 lbf·in	0.5 lbf.in	8	220	0.30	+/- 6%	2A	✓
050557	ATB 10 G	2-10 N.m	0.05 N.m	-	-	9x 12	230	0.30	+/- 6%	2A	✓
050562	ATB 10 G	-	-	20-90 lbf∙in	0.5 lbf.in	9x 12	230	0.30	+/- 6%	2A	✓

ATB Adjustable Breaking Torque Wrenches Torque range from 5 to 100 N.m

Calibrated scale tools engineered to reduce the risk of under and over tightening in Production, Service and Repair



Key Benefits

- Offers improved control of the tightening process by reducing the risk of under and over tightening. This is achieved by Torqueleader's unique breaking mechanism that allows the operator more time to react once the target torque is achieved
- Fast and accurate to set using the quick and clear to read micrometer style setting scale
- Versatile tools ideal for Maintenance & Repair applications where a range of torques can be applied quickly and easily to a range of fasteners
- Reduces the likelihood of warranty and rework by assuring process control through accurate and repeatable torque application

Models... ATB 25, 50 & 100

1/4", 3/8", 1/2" interchangeable ratchet heads come as standard available in N.m, lbf.in or lbf.ft versions









For Wrench End Fittings & Sockets... see pages 62-63















Tool Selector Visit www.torqueleader.com/tool-selector to check this is the right tool for your application?

Order Code	Model	∢ ISO	— Calibra لىيىلىيىا	ated Range	اسلسا	Drive	k mm >	↓ _{kg} ↓	Accuracy	ISO 6789 Class
050636	ATB 25 D	5-25 N.m	0.1 N.m	-	-	1/4	345	1.11	+/- 4%	2A
050641	ATB 25 D	-	-	50-250 lbf·in	1 lbf.in	V ₄ "	345	1.11	+/- 4%	2A
050646	ATB 25 D	-	-	4-20 lbf·ft	0.1 lbf.ft	1/"	345	1.11	+/- 4%	2A
050638	ATB 25 A	5-25 N.m	0.1 N.m	-	-	3/″	345	1.12	+/- 4%	2A
050643	ATB 25 A	-	-	50-250 lbf·in	1 lbf.in	3/8	345	1.12	+/- 4%	2A
050648	ATB 25 A	-	-	4-20 lbf·ft	0.1 lbf.ft	3/8	345	1.12	+/- 4%	2A
050685	ATB 50	10-50 N.m	0.25 N.m	-	-	3/8	365	1.14	+/- 4%	2A
050690	ATB 50	-	-	120-440 lbf·in	2 lbf.in	3/"	365	1.14	+/- 4%	2A
050695	ATB 50	-	-	7-37 lbf·ft	0.125 lbf.ft	3/″	365	1.14	+/- 4%	2A
050735	ATB 100	20-100 N.m	0.5 N.m	-	-	V ₂ "	400	1.30	+/- 4%	2A
050740	ATB 100	-	-	240-880 lbf·in	4 lbf.in	V ₂ "	400	1.30	+/- 4%	2A
050745	ATB 100	-	-	14-74 lbf·ft	0.25 lbf.ft	1/2	400	1.30	+/- 4%	2A

TCR Adjustable Clicker Torque Wrenches Torque range from 1 to 750 N.m

Adjustable general tools for Service and Repair





- Cost effective wrenches which are ideal for covering a wide number of tasks as the operator can adjust them to deliver a broad range of torques
- Minimises the time to complete the task as these wrenches are quick and easy to adjust due to the clear scale design and simple to use locking mechanism
- Long service life is ensured by the robust design which utilises the highest quality materials. All are backed by a two year warranty

Order						ISO 6789			
Code	Model	ISO	لتسليسا	Imperial	Drive	k mm 🛪	kg	Accuracy	Class
024060	TCR 5 D	1-5 N.m	0.025 N.m	0.75-3.7 lbf.ft	<u>V</u> "	224	0.32	+/- 6%	2A
024080	TCR 25 D Slim	2-25 N.m	0.1 N.m	2-19 lbf.ft	1 /4"	285	0.45	+/- 4%	2A
024090	TCR 220 D	-	-	20-220 lbf.in	V" + 3"	284	0.45	+/- 4%	2A
024125	TCR 50 Slim	5-50 N.m	0.25 N.m	5-37.5 lbf.ft	3/″	335	0.54	+/- 4%	2A
024140	TCR 100	10-100 N.m	0.5 N.m	10 -75 lbf.ft	½	394	0.90	+/- 4%	2A
024160	TCR 200	20-200 N.m	1 N.m	20-150 lbf.ft	<u>V</u> "	485	1.10	+/- 4%	2A
024180	TCR 300	60-300 N.m	1 N.m	50-220 lbf.ft	1/2"	577	1.40	+/- 4%	2A
024200	TCR 400	75-400 N.m	1 N.m	60-300 lbf.ft	3/″	686	2.00	+/- 4%	2A
024220	TCR 550	100-550 N.m	1 N.m	75-400 lbf.ft	3/″	957	3.80	+/- 4%	2A
024240	TCR 750	140-750 N.m	1 N.m	100-550 lbf.ft	3/"	1236	4.80	+/- 4%	2A



TCS & TCG Adjustable Clicker Torque Wrenches

Torque range from 2 to 400 N.m

Adjustable general tools for Service and Repair



Industry Sectors

Maintenance & Repair









For TCS End Fittings... see page 62 or visit www.torqueleader.com









- Cost effective wrenches which are ideal for covering a wide number of tasks as the operator can adjust them to deliver a broad range of torques
- Minimises the time to complete the task as these wrenches are quick and easy to adjust due to the clear scale design and simple to use locking mechanism
- Long service life is ensured by the robust design which utilises the highest quality materials. All are backed by a two year warranty
- The versatile design allows the use of a range of end fittings and ratchets for multiple industrial applications

Order		←	Calibrated Rang	je					ISO 6789
Code	Model	ISO	لستليسا	Imperial	Drive	k mm x	↓ kg ↓	Accuracy	Class
024305	TCS 25 Slim	2-25 N.m	0.10 N.m	2-19 lbf.ft	16	280	0.50	+/- 4%	2A
024325	TCS 50 Slim	5-50 N.m	0.25 N.m	5-37.5 lbf.ft	16	330	0.60	+/- 4%	2A
024340	TCS 100	10-100 N.m	0.50 N.m	10-75 lbf.ft	16	375	0.60	+/- 4%	2A
024360	TCS 200	20-200 N.m	1 N.m	20-150 lbf.ft	16	465	0.80	+/- 4%	2A
024380	TCS 300	60-300 N.m	1 N.m	50-220 lbf.ft	16	565	1.20	+/- 4%	2A
024400	TCS 400	75-400 N.m	1 N.m	60-300 lbf.ft	16	650	1.50	+/- 4%	2A
024510	TCG 25 Slim	2-25 N.m	0.10 N.m	2-19 lbf.ft	9x 12	280	0.50	+/- 4%	2A
024520	TCG 50 Slim	5-50 N.m	0.25 N.m	5-37.5 lbf.ft	9x 12	330	0.60	+/- 4%	2A
024530	TCG 100	10-100 N.m	0.50 N.m	10-75 lbf.ft	9x 12	375	0.60	+/- 4%	2A
024540	TCG 200	20-200 N.m	1 N.m	20-150 lbf.ft	14 x 18	465	0.80	+/- 4%	2A
024550	TCG 300	60-300 N.m	1 N.m	50-220 lbf.ft	14 × 18	565	1.20	+/- 4%	2A
024560	TCG 400	75-400 N.m	1 N.m	60-300 lbf.ft	14 × 18	650	1.50	+/- 4%	2A

Weld Stud Test Tools Torque range from 0.4 to 20 N.m

Quick to use Go/No Go testers for weld stud integrity



Key Benefits

- Go/No Go tests for weld stud integrity can be carried out quickly and efficiently using the WSTT product range
- Easy and effective to use due to its intuitive
 T-Bar design and Torqueleader's breaking technology
- Versatile Quality Audit tools which cover a range of weld studs from M2.5 to M12
- Long service life guaranteed by a robust design backed up by a two year warranty
- WSTT Tools will be supplied with a Calibration Certificate when ordered with an attached end fitting

Models... WSTT 2, 10 & 20

A range of end fittings are available for use with most popular weld stud thread sizes and lengths











Typical Maximum Torque Test Values (Capacitor discharge method)

Threaded Stud	Steel 4.8 Weldable	Stainless Steel 1.403/03 (A2-50)	Aluminium Alloy AlMg3 F23	Copper CuZn37 (Ms63)
M3	1.2 N.m	0.75 N.m	0.6 N.m	0.9 N.m
M4	2.7 N.m	1.4 N.m	1.3 N.m	1.9 N.m
M5	5.4 N.m	3.5 N.m	2.9 N.m	4.0 N.m
M6	9.2 N.m	5.7 N.m	4.6 N.m	6.75 N.m
M8	12.0 N.m	14.0 N.m	11.25 N.m	16.5 N.m
M10	18.0 N.m	20.0 N.m	_	_

NOTE: These torque values are for guidance only. The torque for each application should be calculated and proven by practical test.

Order now... call our Sales Hotline +44 (0) 1483 894 476

Order		Calibrate	ed Range		
Code	Model	ISO	Imperial	k mm	g
055005	WSTT 2	0.4-2 N.m	3.5-18 lbf.in	120	215
055000	WSTT 10	1-10 N.m	9-90 lbf.in	120	215
055010	WSTT 20	4-20 N.m	35-180 lbf.in	220	320

Metric or Imperial range of End Fittings available...

←	✓ Metric →						
Order Code WSTT 10	Weld Stud Thread x Maximum Length	Order Code WSTT 20	Weld Stud Thread x Maximum Length				
055020	M2.5 x 25	055050	M5 x 50				
055025	M3 x 50	055055	M6 x 50				
055030	M4 x 50	055060	M8 x 50				
055035	M5 x 50	055065	M10 x 75				
055040	M6 x 50	055070	M12 x 75				
055045	M8 x 50	-	-				

<	✓ Imperial						
Order Code WSTT 10	Weld Stud Thread x Maximum Length	Order Code WSTT 20	Weld Stud Thread x Maximum Length				
055075	4-40 x 1.5"	055105	10-32 x 2.5"				
055080	6-32 x 2"	055110	10-24 x 2.5"				
055085	8-32 x 2"	055115	½-20 x 4"				
055090	10-32 x 2.5"	055120	⁵ / ₁₆ -18 x 4"				
055095	10-24 x 2.5"	055125	³/ ₈ -16 x 4"				
055100	1/4-20 x 4"	-	-				

RTU Dynamic Torque Limiters Torque range from 0.2 to 10 N.m

Designed to eliminate over tightening





Key Benefits

- Versatile torque limiters that allow conventional Hand and Power tools to be easily converted into Torque Tools
- Accurate process control assured by eliminating under and over tightening due to the proven
 Torqueleader slipping technology
- Hand tools can be converted into Torque Tools using a range of heavy duty torque limiters – custom designs available
- A wide range of potential applications can be catered for by the flexible design options offered

Order		← Rai	nge					ISO 6789
Code	Model	N.m	lbf.in	Speed	Input Drive	Output Drive	Repeatability	Class
018100	RTU 170	20-170 cN.m	1.8-15 lbf.in	0-500	3/"	3/8	+/- 6%	2F
018120	RTU 170 HEX	20-170 cN.m	1.8-15 lbf.in	0-500	1 /2	\(\frac{\frac{1}{4}}{4}\right)	+/- 6%	2F
018200	RTU 450	1-4.5 N.m	9-40 lbf.in	0-500	3/"	3/8	+/- 6%	2F
018220	RTU 450 HEX	1-4.5 N.m	9-40 lbf.in	0-500	1 2	⟨ <u>¼</u> ⟩	+/- 6%	2F
018300	RTU 1000	4-10 N.m	36-88 lbf.in	0-250	3/8	3/″	+/- 6%	2F
018320	RTU 1000 HEX	4-10 N.m	36-88 lbf.in	0-250	(/2)	⟨ <u>¼</u> °⟩	+/- 6%	2F



Introduction to Torque Calibration

- Guarantees repeated Torque Tool accuracy and adherence to International Standards
- Ensures torque equipment is operating to peak performance diagnosing problems before they arise



In this section...

- Explanation of the importance of Torque Calibration
- Mechanical Analysers for low range Hand Torque Tools
- Digital Torque Analysers offering a variety of features

Types of Calibration Analysers

Electronic Analysers... are highly accurate, reliable and easy to use. Our modern range of Digital Torque Calibration Equipment can allow the user to download test results, test power tools, select different units of measurement and carry out calibration beyond the scope of mechanical calibration devices.

Mechanical Analysers... are low cost, robust and easy to use devices that are designed to set and calibrate low range Hand Torque Tools. These Analysers will give many years of accurate and reliable service.

Functions of Analysers

Torque Calibration Analysers	Screwdriver Testing	Wrench Testing	Powered Tool Testing	Memory Capability	PC Download Capability	Interchangeable Sensors
CAPTURE System	✓	1	✓	1	1	✓
ET-cal II Compact	✓	✓	✓	✓	✓	
MTP	√					
MTS	√	√				
QTC	√	√			√	

Call +44 (0) 1483 894 476 to discuss how to calibrate your Torque Tool or use our In House Calibration Service

For more information on...

- Selecting the right tool Go to www.torqueleader.com/tool-selector
- Using our tools Visit www.youtube.com/torqueleader
- Price and availability Call our Sales Hotline +44 (0) 1483 894 476





Want to know how to use this tool?

You Tube

Watch our video

A New Standard in Torque Analyser Systems



Key Benefits

- Highly accurate measurement of Hand and Power Torque Tools, the System has been designed and tested in conjunction with the National Physical Laboratory in the UK, a world leader in electronic measurement systems
- Designed to allow users to become productive quickly as the System is quick to set up and requires little training due to the System's intuitive easy to use menus and Plug & Play connectivity
- ▼ The CAPTURE System maximises Torque Tool test efficiency as the Display, Sensor and Manager PC software have been designed to work together, automating many functions
- Versatile design allows static laboratory use and mobile data collection using an onboard memory and rechargeable battery. The data can then be transferred to PC via USB connection

Want to know more...
Watch our CAPTURE Virtual Tour
www.torqueleader.com





Key Benefits

- Designed to allow users to become productive quickly due to its intuitive features, such as easy to navigate menus, tool database and Plug & Play integration with CAPTURE Sensors
- Versatile design allows static laboratory use and mobile data collection using an onboard memory and rechargeable battery. The data can then be transferred to PC via USB connection
- ✓ Minimise investment, as the CAPTURE Display is designed to integrate with customers' existing industry standard nominal 2mV/V Sensors
- To protect the CAPTURE Display when not in use it is supplied complete in a high impact plastic carry case. In addition the following items are included with the Display and are stored in the case USB Power Cable (for charging from Mains or PC and also used for data transfer), Power Supply (multi-national), Calibration Certificate, Start Up Guide and Instructions
- CAPTURE Display can store 500 tools and 2000 data readings in the onboard memory
- Work for longer between battery charges as the unit is fitted with a long life Lithium-ion battery and has an auto power down mode

Order Code	Model
036700	CAPTURE Display

Order Code	Model
036226	CAPTURE Cable - CAPTURE Display to Custom Sensor
036246	CAPTURE Cable - CAPTURE Display to Capture Sensor
036251	CAPTURE Cable - CAPTURE Display to SDX Screwdriver
036256	CAPTURE Cable - CAPTURE Display to ETX Wrench



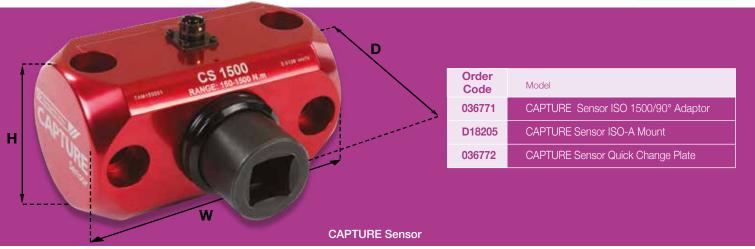


Want to know how to use this tool?

You Tube

Watch our video

Torque Range from 0.2 to 1500 N.m



Key Benefits

- Built-in flexibility as the sensor can be mounted horizontally or vertically without the need for any accessories
- Fast to set up when used with a CAPTURE Display due to the imbedded Quicktec technology which passes all the Sensor information to the Display
- Remove human error from testing by using the CAPTURE Sensor with the ISO 1500/90° Torque Loading System (Adaptor required – see page 53)
- To protect the Sensor when not in use it is supplied in a high impact plastic carry case

- Easy to repair due to modular design that allows for simple component replacement
- For users with limited space who need to change Sensors between tests the Quick Change Plate increases calibration productivity
- Sensors come complete with UKAS certificate to BS 7882:2008 Class 1 or better
- Calibrated range is 10% to 100% of capacity

Order now... call our Sales Hotline +44 (0) 1483 894 476

Order				k mm x		Hole			Order
Code	Model	Range	Drive	HxWxD	↓ kg ↓	Centres (mm)	Mounting Hole Size	Fixings Supplied	Code
036805	CS 2	0.2-2 N.m	1//"	62 x 85 x 65	0.50	56	M8 x 1.25 (10 Deep Min)	M8 x 50 *	P34320
036807	CS 5	0.5-5 N.m	17/4	62 x 85 x 65	0.50	56	M8 x 1.25 (10 Deep Min)	M8 x 50 *	P34320
036810	CS 10	1-10 N.m	1/4	62 x 85 x 65	0.50	56	M8 x 1.25 (10 Deep Min)	M8 x 50 *	P34320
036815	CS 25	2.5-25 N.m	3/″	62 x 85 x 65	0.50	56	M8 x 1.25 (10 Deep Min)	M8 x 50 *	P34320
036820	CS 50	5-50 N.m	3/″/8	62 x 85 x 65	0.57	56	M8 x 1.25 (10 Deep Min)	M8 x 50 *	P34320
036825	CS 100	10-100 N.m	1/2"	62 x 85 x 65	0.60	56	M8 x 1.25 (10 Deep Min)	M8 x 50 *	P34320
036830	CS 250	25-250 N.m	1/2"	82 x 120 x 87	1.45	79	M12 x 1.75 (16 Deep Min)	M12 x 1.75 *	P34330
036835	CS 500	50-500 N.m	3/"	82 x 120 x 87	1.6	79	M12 x 1.75 (16 Deep Min)	M12 x 1.75 *	P34330
036845	CS 1500	150-1500 N.m	1"	100 x 165 x 134	4.00	125	M16 x 2.0 (20 Deep Min)	M16 x 90 *	P34340

* Socket Cap Head Screw





PC Software - effectively manage your data







CAPTURE Manager

Key Benefits

- Manage tool and test data through the CAPTURE Manager PC software. The software also makes analysing the data quick and easy through integration with Microsoft Excel®
- The CAPTURE Manager PC software allows unlimited storage of tools and data readings which can be uploaded and downloaded to the CAPTURE Display via USB connection
- Ensures tools are performing to the required standard through the ISO 6789:2003 test wizard. This clear and easy to use feature guides the user through the test procedure
- Tool traceability can be achieved as the CAPTURE Manager PC software can generate customised calibration certificates to the requirements of ISO 6789:2003

Order now... call our Sales Hotline +44 (0) 1483 894 476

Order Code	
036710	CAPTURE Manager - PC Software



To learn more about the CAPTURE System watch our videos on



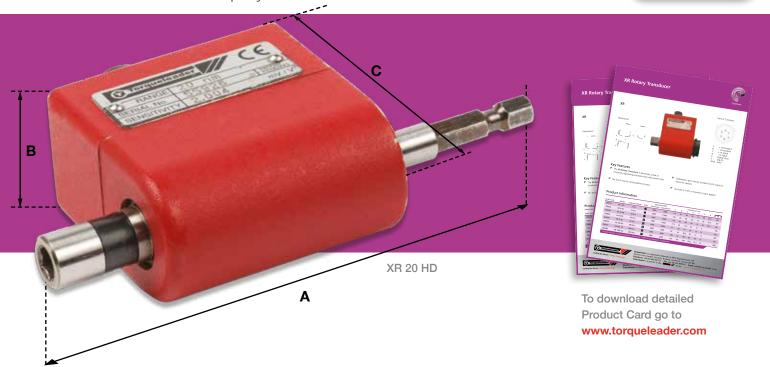
www.youtube.com/torqueleader



Rotary Torque Sensors Torque range from 0.2 to 1400 N.m

Accurate Sensors used in conjunction with our CAPTURE Display





Key Benefits

- These Sensors are designed to ensure your tightening process is within acceptable limits with a high degree of certainty. Designed to be placed inline with the tooling they measure the actual torque into the application accurate to 0.3% of maximum torque applied
- Rotary Sensors come complete with UKAS certificates

- The unique design ensures measurement accuracy is maintained even in high vibration applications by eliminating brush bounce which can compromise the accuracy
- A cost effective solution, as in most cases, there is no need to upgrade your current Torque Analyser. These Sensors are designed to be compatible with most industry standard devices

Order	C	Calibrated Range		Maximum F	RPM	Α	В	С	
Code	Model	ISO	Drive	Continuous	Intermittent	k mm x	k mm 🛪	k mm >	↓ kg ↓
036510	XR 2 HD	0.2-2 N.m	V	5000	11000	116	56.0	68.0	0.21
036520	XR 5 HD	0.5-5 N.m	V	5000	11000	116	56.0	68.0	0.21
036530	XR 20 HD	2-20 N.m	V	5000	11000	116	56.0	68.0	0.21
036540	XR 20 SD	2-20 N.m	1/4	5000	11000	71.5	56.0	71.5	0.20
036550	XR 75 SD	7.5-75 N.m	3/8	2500	10000	77.0	56.0	74.0	0.24
036560	XR 180 SD	18-180 N.m	1/2	2500	7600	87.0	58.0	82.5	0.43
036570	XR 500 SD	50-500 N.m	3/″	2000	5000	106	60.0	93.5	0.78
036580	XR 1400 SD	140-1400 N.m		1000	4400	125	64.5	104	1.50



ET-cal II Compact Torque Calibration Analysers Torque range from 0.1 to 17 N.m Want to know how to use this tool? Want to know how to use this tool?

Portable Hand and Power Tool Analysers with multiple units of measurement and test modes





Key Benefits

- These Analysers are designed to monitor Torque
 Tool performance. Their high accuracy of +/- 1%
 of reading together with the supplied PC software
 make them perfect for testing, storing and analysing
 tool data
- ▼ The flexible design minimises investment, as the ET-cal II are designed to calibrate a wide range of Torque Tools including both Power and Hand tools
- These Analysers enable users to become proficient swiftly by minimising product training times due to their ease of use
- Minimises tool recalibration timescales as the ET-cal II are portable. Being either battery or mains powered together with the onboard memory allowing the Torque Tools to be calibrated at point of use

Order	← Calibrated Range ← Calibra						
Code	Model	ISO	Imperial	Drive	kg		
035270	ET-cal 1	0.1-1 N.m	0.8-8.8 lbf·in	1 + 1/4	2.00		
035280	ET-cal 5	0.5-5 N.m	4.4-44 lbf·in	1/4 + 1/4	2.00		
035290	ET-cal 10	1-10 N.m	8.8-88 lbf·in	1/2 + 1/2	2.00		
035295	ET-cal 17	1.7-17 N.m	15-150 lbf∙in	1/2 + 1/4	2.00		



MTP & MTS Mechanical Torque Testers

Torque range from 0 to 25 N.m

Robust Screwdriver Testers



For testing Torque Screwdrivers. See our ranges on pages 7, 13-17 & 20-23 or visit www.torqueleader.com



Key Benefits

▼ The MTS Testers are designed to quickly give confidence that your Torque Tools are operating within limits. The easy to read dial, peak torque and limit pointers all work together to give the operator instant confirmation of tool performance

- Able to operate in a wide variety of environments and situations from shop floor to field operations as the MTS and MTP have no requirement for power
- ▼ These Analysers are perfect for use by operators of any skill level as the robust design eliminates the fear of damage caused by overloading

Order		←	——— Calibra	ated Range ———				
Code	Model	ISO	لسلسنا	Imperial	لسلسنا	Drive	kg	Accuracy
058100	MTP 10	0-10 cN.m	0.5 cN.m	0-14 ozf∙in	1 ozf∙in	V	0.98	+/- 2%
058110	MTS 35	7-35 cN.m	0.5 cN.m	10-50 ozf∙in	0.5 ozf∙in	+ 1/4	3.20	+/- 2%
058120	MTS 130	26-130 cN.m	2 cN.m	36-180 ozf∙in	2 ozf·in	1/4 + 1/4	3.20	+/- 2%
058130	MTS 400	0.8-4 N.m	0.05 N.m	7-36 lbf·in	0.5 lbf·in	1 + 1/4	3.20	+/- 2%
058140	MTS 1200	2.4-12 N.m	0.2 N.m	24-120 lbf·in	2 lbf·in	1½" + 3½" 4	3.20	+/- 2%
058150	MTS 2500	5-25 N.m	0.5 N.m	44-220 lbf·in	5 lbf∙in	[½] + 3/8	3.20	+/- 2%



QTC Torque Calibration Analysers Torque range from 0.2 to 3000 N.m

Robust accurate Analysers ideal for rapid hand tool testing





Key Benefits

- ▼ Easy to use, robust Workshop Analysers providing +/-1% accuracy at a competitive price compared to traditional Mechanical Analysers
- Data management capability via a RS 232 output that allows data to be exported to Microsoft Excel®
- ✓ Versatile Analysers offering Torque Tool checking with four models available covering a range from 0.2 to 3000 N.m
- Long service life ensured by a simple lightweight design backed up by a full Aftersale and Recalibration Service

Order		←	— Calibrate	d Range	→			
Code	Model	ISO	Resolution	Imperial	Resolution	Drive	↓ kg ↓	Accuracy
035205	QTC 12	0.2-12 N.m	0.001 N.m	1.8-106 lbf·in	0.001 lbf·in	1 + 1/4 + 3/8	2.60	+/- 1%
035220	QTC 55	0.9-55 N.m	0.01 N.m	0.7-40 lbf·ft	0.01 lbf·ft	1½" + 3 <u>%</u> "	2.60	+/- 1%
035210	QTC 320	9-320 N.m	0.1 N.m	7-236 lbf·ft	0.1 lbf·ft	⅓ + ½	2.60	+/- 1%
035230	QTC 1100	90-1100 N.m	1 N.m	66-811 lbf·ft	1 lbf·ft	1½" + ¾"	10.0	+/- 1%
035240	QTC 3000	500-3000 N.m	1 N.m	369-2214 lbf·ft	144 lbf·ft	C	26.0	+/- 1%



ISO 1500/90° & ISO-A Torque Loading Systems

Eliminates the human element from testing





Key Benefits

- Calibration of Torque Wrenches made easy with our versatile and precise ISO Torque Loading Systems which minimise the possibility of human error
- ▼ 1400:1 Gearbox requires low operator effort, therefore torques as high as 1500 N.m can be achieved with ease
- Adaptable and easy adjustment system to suit the individual Torque Wrench being calibrated
- Meets the International Standard ISO 6789:2003 for the calibration of Torque Wrenches

Order		⋖ Maximu	m Capacity ——	Maximum Tool Length	
Code	Model	ISO	Imperial	k mm >	↓ kg ↓
014300	ISO 1500/90° Torque Loading System	1500 N.m	1107 lbf.ft	1350	32.0
014400	Torque Master ISO-A Torque Loading System	30 N.m	22 lbf.ft	300	8.75
D18204	ET-cal 15 Mounting Kit	30 N.m	22 lbf.ft	300	1.60
D18205	Capture Sensor & ET-cal Compact ISO-A Mount	30 N.m	22 lbf.ft	300	3.40
036771	Capture Sensor ISO 1500/90° Adaptor	1500 N.m	1107 lbf.ft	_	2.60



Torqueleader's Calibration Servi Regular calibration is vital to ensur

Torque equipment operates to peak performance

Guaranteed results

Traceability to National and International Standards

Here at Torqueleader we offer both UKAS and In House Calibration Services... **UKAS Calibration** Our Calibration Laboratory, accredited by UKAS to ISO/IEC 17025:2005 offers a more in depth Torque Calibration Service. This provides: Torque Wrench calibration to ISO 6789:2003 Torque Sensor calibration to BS 7882:2008 As found and As left Calibration Certificates UKAS Scope 0.2 - 3000 N.m. In addition the technical competence of the Laboratory and its staff have been independently accredited by UKAS. In House Calibration Our in house calibration is a cost effective method to ensure your equipment is in peak condition. This provides: **Torqueleader's Calibration Certificates** Clear results

Discuss your Calibration needs with us on

Traceability to National Standards

+44 (0) 1483 894 476



Introduction to Special Torque Tool Projects

- Meets your exacting demands enabling your torque application to be completed successfully
- Combines Torqueleader's innovative expert engineering designs with our quality core product range to provide bespoke tools



In this section...

- Custom Tool Kit Designs
- Tailor-made Torque Screwdrivers and Wrenches
- Private Label Torque Tools

Custom Tool Kit Designs Call +44 (0) 1483 894 476 to discuss

Tailor made to meet your application needs





Key Benefits

- A wide range of Tool Kit needs can be met using Torqueleader's Custom Design Service
- Tool Kit versatility can be ensured by the use of a mixture of Torqueleader and outsourced tools to meet your particular specification
- ▼ To meet operational needs, Tool Kits can be supplied in bespoke tool cases and foam cut outs. These can range from standard design for use in normal working environments to high performance cases for use in harsh operational conditions





Custom Torque Tool Designs Call +44 (0) 1483 894 476 to discuss

Tools to overcome specific operational needs





- To meet the wide range of performance criteria required from the modern Torque Tool, Torqueleader can offer a full design service to match your operational requirements with a range of innovative tool designs and appropriate materials
- Operational integrity is ensured by the tried and tested Torqueleader tool designs and technology to produce bespoke engineering solutions



Private Label Torque Tools Call +44 (0)1483 894 476 to discuss

Your Company branding on our quality Torque Tools





Key Benefits

- A full Design Service is available for custom label tools that use a variety of materials, components design, tool labelling and custom tool certification
- Cost effective own branding has been made easier by the use of our modern 3D CAD Systems, laser engraving machines and custom label manufacturing technology





Use our Tool Selector at www.torqueleader.com/tool-selector to select the right tool for your application, then tell us your branding requirements on +44 (0) 1483 894 476

Introduction to Additional Torque Products

 Wide range of Accessories which are compatible with our Torque Tools



- Torque Wrench End Fittings, Adaptors and Sockets
- Torque Screwdriver Accessories and Additional Torque Products
- For Accessories not in our standard range contact us on
 - +44 (0) 1483 894 476

Torque Wrench End Fittings Captive Pin Type

Metric & Imperial Accessories compatible with TBN 2 & 10







Ring End

Ring End supplied as bi-hex or 6pt hex

Flared End

For information on the TBN 2 & 10 see pages 30-31 or visit www.torqueleader.com



1/4" SD for use with Calibration Analysers

Setting Adaptor

Order now... call our Sales Hotline +44 (0) 1483 894 476

4	→ Metric →							
A/F	Order code Open End		Order code Ring End *	A/F	Order code Flared End	_	order code etting Adaptor	
3.2	012000	3.2	012250	3.2	-	3.2	012750	
4	012005	4	012255	4	-	4	012755	
5	012010	5	012260	5	-	5	012760	
5.5	012015	5.5	012265	5.5	-	5.5	012765	
6	012020	6	012270	6	-	6	012770	
7	012025	7	012275	7	-	7	012775	
8	012030	8	012280	8	012505	8	012780	
9	012035	9	012285	9	012510	9	012785	
10	012040	10	012290	10	012515	10	012790	
11	012045	11	012295	11	012520	11	012795	
12	012050	12	012300	12	012525	12	012800	
13	012055	13	012305	13	012530	13	012805	
14	012060	14	012310	14	012535	14	012810	
15	012065	15	012315	15	012540	15	012815	
16	012070	16	012320	16	012545	16	012820	
17	012075	17	012325	17	012550	17	012825	
18	012080	18	012330	18	-	18	012830	
19	012085	19	012335	19	012555	19	012835	
20	012090	20	012340	20	-	20	012840	
21	012095	21	012345	21	-	21	012845	
22	012100	22	012350	22	012560	22	012850	
23	012105	23	012355	23	-	23	012855	
24	012110	24	012360	24	012565	24	012860	
25	012115	25	012365	25	-	25	012865	

-	✓ Imperial — →							
A/F	Order code Open End	A/F	Order code Ring End *	A/F	Order code Flared End	A/F S	Order code letting Adaptor	
5/32	012150	5/32	012400	5/32	-	5/32	012875	
3/16	012155	³ / ₁₆	012405	3/16	-	³ / ₁₆	012880	
7/32	012160	7/32	012410	7/32	-	7/32	012885	
1/4	012165	1/4	012415	1/4	012600	1/4	012890	
5/16	012175	5/16	012420	5/16	012605	5/16	012900	
3/8	012185	3/8	012425	3/8	012610	3/8	012910	
⁷ / ₁₆	012195	⁷ / ₁₆	012430	⁷ / ₁₆	012615	⁷ / ₁₆	012920	
1/2	012200	1/2	012435	1/2	012620	1/2	012925	
9/16	012205	9/16	012440	9/16	012625	9/16	012930	
5/8	012210	5/8	012445	5/8	012630	5/8	012935	
11/16	012215	11/16	012450	11/16	-	11/16	012940	
3/4	012220	3/4	012455	3/4	012635	3/4	012945	
13/16	012225	¹³ / ₁₆	012460	¹³ / ₁₆	-	¹³ / ₁₆	012950	
7/8	012230	7/8	012465	7/8	012640	7/8	012955	
¹⁵ / ₁₆	012235	¹⁵ / ₁₆	012470	¹⁵ / ₁₆	-	¹⁵ / ₁₆	012960	
1	012240	1	012475	1	012645	1	012965	

To convert TBN 2 & 10 to 1/4" Square Drive

Туре	Order code	Centre k mm x
1/4 Fixed	A36340	27
1/4 Ratchet	A73640	27





Hex Key Setting Adaptors

Hex Key Sizes A/F
1.0 - 2.5 mm
3.0 - 5.0 mm
6.0 - 8.0 mm



Hex Key Adaptors

Order code	Hex Key Sizes mm x
A37610	1.0 - 2.5
A37620	3.0 - 5.0
A38350	6.0 - 8.0



Blank End For making up Specials

Material 0/0M20 (EN3B)										
Order code	Centre k mm x									
A64440	12									
101150	0.4									





Torque Wrench End Fittings 8 mm Spigot Type

Metric & Imperial Accessories compatible with ATB 2.5, 5 & 10







Ring End supplied as bi-hex or 6pt hex

For information on the ATB 2.5, 5 & 10 see pages 34-35 or visit www.torqueleader.com

Flared End

Order now... call our Sales Hotline +44 (0) 1483 894 476

←	Metric —										
	Order Code		Order Code		Order Code		Order Code				
A/F	Open End	A/F	Ring End *	A/F	Flared End	A/F	Set With				
3.2	049000	3.2	049250	3.2	_	3.2	A29071				
4	049005	4	049255	4	_	4	A29071				
5	049010	5	049260	5	_	5	A29071				
5.5	049015	5.5	049265	5.5	_	5.5	A29071				
6	049020	6	049270	6	_	6	A29071				
7	049025	7	049275	7	_	7	A29071				
8	049030	8	049280	8	049505	8	A29071				
9	049035	9	049285	9	049510	9	A29071				
10	049040	10	049290	10	049515	10	A29071				
11	049045	11	049295	11	049520	11	A29071				
12	049050	12	049300	12	049525	12	A29071				
13	049055	13	049305	13	049530	13	A29071				
14	049060	14	049310	14	049535	14	A29071				
15	049065	15	049315	15	049540	15	A29071				
16	049070	16	049320	16	049545	16	A29071				
17	049075	17	049325	17	049550	17	A29071				
18	049080	18	049330	18	_	18	A29071				
19	049085	19	049335	19	049555	19	A29071				
20	049090	20	049340	20	_	20	A29071				
21	049095	21	049345	21	_	21	A29071				
22	049100	22	049350	22	049560	22	A29071				
23	049105	23	049355	23	_	23	A29071				
24	049110	24	049360	24	049565	24	A29071				
25	049115	25	049365	25	_	25	A29071				

←			Imp	erial —			——	
	Order Code		Order Code		Order Code		Order Code	
A/F	Open End	A/F	Ring End *	A/F	Flared End	A/F	Set With	
5/32	049150	5/32	049400	5/32	_	5/32	A29071	
3/16	049155	3/16	049405	³ / ₁₆	_	3/16	A29071	
7/32	049160	7/32	049410	7/32	_	7/32	A29071	
1/4	049165	1/4	049415	1/4	049600	1/4	A29071	
⁵ / ₁₆	049175	5/16	049420	⁵ / ₁₆	049605	5/16	A29071	
3/8	049185	3/8	049425	3/8	049610	3/8	A29071	
⁷ / ₁₆	049195	⁷ / ₁₆	049430	⁷ / ₁₆	049615	⁷ / ₁₆	A29071	
1/2	049200	1/2	049435	1/2	049620	1/2	A29071	
9/16	049205	9/16	049440	9/16	049625	9/16	A29071	
5/8	049210	5/8	049445	5/8	049630	5/8	A29071	
¹¹ / ₁₆	049215	11/16	049450	¹¹ / ₁₆	_	11/16	A29071	
3/4	049220	3/4	049455	3/4	049635	3/4	A29071	
¹³ / ₁₆	049225	13/16	049460	¹³ / ₁₆	_	¹³ / ₁₆	A29071	
7/8	049230	7/8	049465	7/8	049640	7/8	A29071	
¹⁵ / ₁₆	049235	15/16	049470	¹⁵ / ₁₆	_	¹⁵ / ₁₆	A29071	
1	049240	1	049475	1	049645	1	A29071	

To convert 8mm Spigot to 1/4" Square Drive

Туре	Order Code	Centre k mm >
1/4 Fixed	A29071	25

Туре	Order Code	Centre mm >
1/4 Ratchet	A28990	25







Torque Wrench End Fittings16 mm Spigot Type

Metric & Imperial Accessories compatible with ATB 25, 50 & 100, TBN 25, 65,135 & 200, TCS & TCP Ranges





Open End



Ring End



Flared End



Blank End Fitting 16 mm Spigot Type Order Code: A55230

Available to customers wishing to make special spanner end attachments



Square Drive 16 mm Spigot Type Order Code: 3/8" - 029040 1/2" - 029060



Ratchet Head Square Drive 16 mm Spigot Type Order Code: 3/8" - 029010 1/2" - 029030

Order now... call our Sales Hotline +44 (0) 1483 894 476

4			Metric		—
A/F	Order Code Open End	A/F	Order Code Ring End	A/F	Order Code Flared End
7	026020	7	027220	7	028190
8	026040	8	027240	8	028200
9	026060	9	027260	9	028210
10	026080	10	027280	10	028220
11	026100	11	027300	11	028240
12	026120	12	027320	12	028260
13	026140	13	027340	13	028280
14	026160	14	027360	14	028300
15	026180	15	027380	15	028320
16	026200	16	027400	16	028340
17	026220	17	027420	17	028360
18	026240	18	027440	18	028380
19	026260	19	027460	19	028400
20	026280	20	027480	20	028420
21	026300	21	027500	21	028440
22	026320	22	027520	22	028460
23	026340	23	027540	23	028480
24	026360	24	027560	24	028500
25	026380	25	_	25	_
26	026400	26	027600	26	_
27	026420	27	027620	27	028520
30	026440	30	_	30	_
32	026460	32	_	32	_

←			Imperial											
A/F	Order Code Open End	A/F	Order Code Ring End	A/F	Order Code Flared End									
5/ ₁₆	026620	5/ ₁₆	027720	⁵ / ₁₆	_									
3/8	026640	3/8	027740	3/8	028600									
7/16	026650	⁷ / ₁₆	027750	⁷ / ₁₆	028620									
1/2	026660	1/2	027760	1/2	028640									
9/16	026680	9/16	027780	9/16	028660									
5/8	026690	5/8	027790	5/8	028680									
11/16	026700	11/16	027800	11/16	028700									
3/4	026710	3/4	027810	3/4	028710									
¹³ / ₁₆	026720	¹³ / ₁₆	027820	¹³ / ₁₆	028720									
⁷ / ₈	026740	7/8	027840	7/8	028740									
15/16	026750	¹⁵ / ₁₆	027850	¹⁵ / ₁₆	028750									
1	026760	1	027860	1	028760									
11/16	026770	1 1/16	027880	11/16	028770									
11/8	026780	11/8	_	11//8	028780									
13/16	026800	13/16	027920	13/16	028800									
1 1/4	026820	11/4	_	11/4	_									

Hex Key Adaptors



Hexagon Nut Sockets

Order now call... +44 (0) 1483 894 476

Metric & Imperial Accessories to complement Standard and Insulated Wrenches



For information on all our Torque Tools visit www.torqueleader.com









1/4" Square Drive Hexagon Nut Sockets

4	Metric -	—	4	Imperial	-	◀	Imperial	>
Туре	Order Code	A/F	Туре	Order Code	A/F	Туре	Order Code	A/F
NS 4	030500	4	NS 8BA	031100	.152	NS 187	030800	³ / ₁₆
NS 4.5	030520	4.5	NS 7BA	031120	.172	NS 219	030820	⁷ / ₃₂
NS 5	030540	5	NS 6BA	031140	.193	NS 234	030840	15/64
NS 5.5	030560	5.5	NS 5BA	031160	.220	NS 250	030860	1/4
NS 6	030580	6	NS 4BA	031180	.248	NS 266	030880	⁷ / ₆₄
NS 7	030600	7	NS 3BA	031200	.282	NS 281	030900	9/32
NS 8	030620	8	NS 2BA	031220	.324	NS 312	030920	⁵ / ₁₆
NS 9	030640	9	NS 1BA	031240	.365	NS 344	030940	11/32
NS 10	030660	10	NS 0BA	031260	.413	NS 375	030960	3/8
NS 11	030680	11	_	_	_	NS 437	030980	⁷ / ₁₆
NS 12	030700	12	_	_	_	NS 500	031000	1/2
NS 13	030720	13	_	_	_	_	_	_
NS 14	030740	14	_	_	_	_	_	_

Metric Insulated Nut Sockets

⋖ ───Volt	50V for Low age Applications
A/F	Order Code 1/4" in Drive
8	030620A11030
10	030660A11030
11	_
12	030700A11030
13	030720A11030
14	030740A11030
16	_
17	-
18	_



Screwdriver Accessories Order now call... +44 (0) 1483 894 476

Accessories to complement Screwdrivers





1/4" A/F Hexagon Shank Bits & Blades for use with all 1/4" FH Screwdrivers

←		Blade			Pozid	iriv —			Phillip	os ———	—	←	Ton	(——	
Type	Order Code	e Size	kmm>	Туре	Order Code	Size	k mm >	Туре	Order Code	Size	k mm >	Type	Order Code	Size	kmm>
3	029300	3 mm x 0.5	39	No. 0	029500	No. 0	25	No. 0	029600	No. 0	25	TX6	029740	1.65	25
4.5	029320	4.5 mm x 0.6	39	No. 1	029520	No. 1	50	No. 1	029610	No. 1	50	TX8	029760	2.28	25
5.5	029340	5.5 mm x 0.8	39	No. 2	029540	No. 2	50	No. 2	029620	No. 2	50	TX10	029770	2.72	25
6.5	029360	6.5 mm x 1.2	39	No. 3	029560	No. 3	50	No. 3	029640	No. 3	50	TX20	029780	3.84	25
8	029380	8 mm x 1.6	39	_	_	_	_	_	_	_	_	TX25	029790	4.39	25







Torque Power Bits for use with ESD Electric Torque Screwdrivers

Type	Blade Order Code	k mm >	Type	— Pozidriv —— Order Code	k mm x	Type	— Phillips — Order Code	k _{mm} >	Type	Torx —	<mark>kmm≯</mark>
3 x 0.5	029305	50	No. 0	029505	50	No. 0	029605	50	TX06	029745	50
4 x 0.5	029325	50	No. 1	029525	50	No. 1	029615	50	TX08	029765	50
5.5 x 0.8	029345	50	No. 2	029545	50	No. 2	029625	50	TX10	029775	50
6.5 x 1.2	029361	50	No. 3	029565	50	No. 3	029645	50	TX20	029785	50

Lock On T-Bar

- Extra leverage provided with removable T-Bar for larger screwdriver models
- Accidental tool disengagement is prevented through the Lock On feature





Screwdriver Accessories Order now call... +44 (0) 1483 894 476

Accessories to complement Screwdrivers



Converters & Adaptors

		← To Convert		
Туре	Order Code	From	То	k mm >
FSHA	A35640	V <u>"</u>	⟨¹ <u>/</u> ″⟩	30 (11/8")
Converter	029200	(1/4)	V ₄	50 (2")
MSHA	A25420	⟨¹ <u>/</u> ²⟩	1 /4	25







A Converter

Inline Freewheel Adaptor

←	For use with 1/4	" FH Screwdrivers	-
Model	Order Code	Torque	Freewheel
FWA-R	A8842R	Clockwise	Anticlockwise
FWA-L	A8842L	Anticlockwise	Clockwise



- Absorbs unwanted shock loads by transmitting torque in one direction and freewheeling in the opposite direction
- Roller clutch for minimal backlash and drag

Special Crowsfoot Spanner Ends

Order Code	A/F Size
C62890	¾ in
C62891	½ in
C62892	8 mm
C62893	14 mm
C62894	18 mm
C62895	5 mm
C62896	¼ in
C62897	19 mm
C62898	6 mm



Convertors and Adaptors Order now call... +44 (0) 1483 894 476

Accessories to complement Screwdrivers and Wrenches



Socket Blanks For manufacturing Special Extensions for use with Square Drive Tools Material 817M40 (EN24)

		⋖ Met	ric Dimensio	ons
Type	Order Code	А	В	С
SB2	A15720	1/4	5/8	7/8
SB3	A16200		¹³ / ₁₆	11/8
SB4	A16210	1/2	1	1 1/4
SB5	A14790	3/4	11/2	2 5/16
SB6	A14800	1	2	2 %



Converters

		▼ To Convert	Tool Drive
Туре	Order Code	From	То
DSAP	031320	1/4	3/8
DPAS	031300	3/8	1 / <u>4</u>
ASEP	031340	3/8	½
APES	031360	1/2"	3/"
ESHP	031380	1/2"	3/"
EPHS	031400	3/″	1/2
HSGP	031420	3/″	1"
HPGS	031440	1"	3/"



To

Hexagon Key Bits

<	— Metric ——		—		Imperial				Impe	ial ———	
Type	Order Code	A/F	k mm >	Туре	Order Code	A/F	k mm >	Type	Order Code	A/F	k mm >
IB 1.5	030100	1.5	25	IB 093	030300	3/32	25	G2	B1607A	.035	35
IB 2	030120	2	25	IB 109	030310	⁷ / ₆₄	25	G3	B1607B	.050	35
IB 2.5	030140	2.5	25	IB 125	030320	1/8	25	G4	B1607C	.062	35
IB 3	030160	3	25	IB 141	030330	9/ ₆₄	25	G5	B1607D	5/64	35
IB 4	030180	4	25	IB 156	030340	5/32	25	_	_	_	_
IB 5	030200	5	25	IB 187	030360	3/16	25	_	_	_	_
IB 6	030220	6	25	IB 281	030380	7/32	25	_	_	_	_
IB 7	030240	7	25	IB 250	030400	1/4	25	_	_	_	_
IB 8	030260	8	25	IB 312	030410	⁵ / ₁₆	25	_	_	_	_

Note: IB Bits will require 1/4" FSHA Adaptor unless your tool is already a 1/4" FH Drive









Additional Torque Products Order now call... +44 (0) 1483 894 476

Accessories to complement Screwdrivers & Wrenches





Hanging Loop End Caps
Order Code:
B34872 for TBN 2 & 10, TSP 5 & 10
B34882 for TBN 25 & TSN 25
B34892 for TSN 55
B34902 for TSN 125, TBN 65 & 135



For details on our Switch Operated Signal Torque Wrenches (Sw) range see pages 28-29 or visit www.torqueleader.com

Hanging Loops
Order Code:
B37582 for Signal Output Tools (Sw)

Hanging Loops

The Hanging Loop End Caps are designed for use with TSN, TSP and TBN wrenches and Hanging Loops for use with Signal Output tools

Enables tools to be used with a lanyard or tool balance

PVC Grips

- Easy to fit PVC designed to improve user comfort and grip
- Tool colour coding, serial numbers and recalibration dates can be seen clearly through the transparent grips
- Up to 50% less operator effort in applying same torque
- Lubricant P.80 100ml available for easy fitting of grips (Order Code: **A90220**)



TSN Head Covers

- Protects the work piece from accidental damage from the tool during use
- The TSN Head Covers protect and fit the heads of the TSN range of wrenches
- Ideal for Production areas where easily damaged materials are used



Order Code: A29420 for TSN 25 B28080 for TSN 55 B28090 for TSN 125

Special Extension Spanners & Adaptors To apply Torque in awkward spaces

Accessories to complement the Dial Measuring Wrench Range





Where there are space limitations when using Dial Wrenches we can manufacture Special Extension Spanners for you.

To order please supply the following information:

Square drive size

Centred distance between the square drive and the spanner end fitting

A/F size of spanner end

End type - Ring, Open or Flared

Maximum Torque to be applied

A fully dimensioned drawing

How to Calculate the True Torque when using Extension Spanners

When using Extension Spanners the dial reading will not display the correct torque being applied. To ensure True Torque see the formula on the right to recalculate

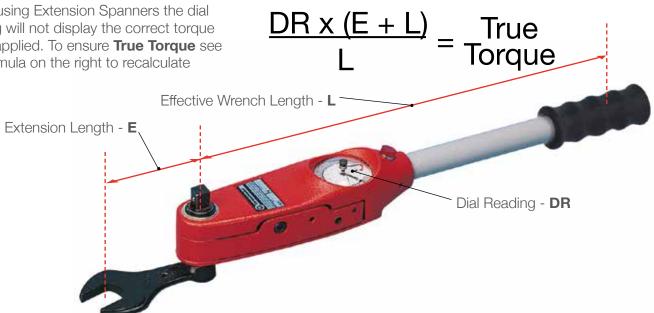


Table of Effective Wrench Lengths across our Range

Model Ranges	Effective Length
ADS 12/25/40	190
BDS 80	368
BDS 160/200	445
CDS	635
DDS	850
EDS	1727

Special Extension Spanners are not recommended for ADS 4 & 8 due to high accuracy at low torque ranges

Extension Adaptors for ADS & BDS Wrenches where space is restricted

Adaptor Model	Order Code	Drive	
16mm Spigot	A96102	3/"	(1)
romin Spigot	A96103	1/2	0
German 9x12	A96112	3/ ₈	~
Cavity Fitting	A96113	<u>\%</u>	
Wedge Fitting	A96122	<u>3∕8</u>	
vveage i itting	A96123	1/2	

Measure dimension of Adaptor & End Fitting for E (see diagram above)



Introduction to Technical Support

 Information on our Services, Quality Assurance and Standards





In this section...

- About Us and Our Distributors
- Calibration Service, Quality and Standards
- Explanation of Torque Information and Factors



About Us & Our Distributors Commitment to Quality of Service

Innovation | Precision | Performance | Solution | Quality





Making the Right Choice...

- For over 75 years we have been instrumental in the design, manufacture and assembly of Torque Tools in the United Kingdom utilising the latest technology that include our unique slipping and breaking mechanisms
- Our tools, which Measure, Apply and Calibrate, are used worldwide and are suitable for a variety of applications in Manufacturing, Quality Control, Maintenance and Repair across many Industries such as Automotive, Aerospace, Electronics and Military
- We are a partner of the Gedore Group. This enables us to have the strength of resources to invest for the future ensuring continued customer satisfaction
- We are committed to providing excellent customer service. Torqueleader's products are available and supported throughout the world where our Distributors are factory trained to give a full service and are able to recommend the best products to meet customers' requirements







Taking Care of Your Tools Calibration, Servicing & Repair

Our on site UKAS Accredited Calibration Laboratory





Key Service Information

We calibrate most Hand Torque Tools, Analysers and Sensors in accordance with the International Standards in our on site UKAS Accredited Calibration Laboratory Our tools contain moving parts that require periodic servicing and lubrication - recommended service interval of twelve months, or more frequent if high usage. If you choose to do your own servicing, the following lubrication tables give details of the recommended oils and greases as used in our tools

Tool Lubrication Table For Torqueleader Products

				Lubricant	s - Correct at time of	going to print			
Torque Wrenches	Fuchs Renolit CXI 2 Grease	Total Multis MS 2	Fuchs Renolit EP X1 PBF	Total Multis EP2	Silicon Grease RS 555-083	Shell Tonna 32 Lubricating Oil		Amalgam of % Dry Moly Paste % Lubricating Oil	CX HT2 Grease
Dial Wrenches	ADS Ratchet & Pawl			BDS/CDS/DDS Ratchet & Pawl	Window Assembly 'O' Rings				
STB			Spring, Cam & Roller		'O' Rings	Ratchet & Pawl			
TSC & TSP	Bearings. TSC Locking Mechanism						Thrust Pin		
TSN			Spring, Cam & Roller		'O' Rings	Ratchet & Pawl			
TBN 2 & 10		Spring				Adj. Screw	Roller, Cam, Thrust Pad, Captive Pin		
TBN 25,65,135 & 200		Spring					Roller, Cam, Thrust Pad, Captive Pin	Trunnion. Adj. Screw	
ATB 5, 10, 25, 50, 100							Adj. Screw, Captive Pin, Int.Spring Adjuster, Lock Knob & Adj. Screw End, Ext. Handle		Spring, Ext. Spring Adjuster, Trunnion, Int. Handle

			Lubric	ants - Correct at time of	going to print		
Torque Screwdrivers & Analysers	Shell Stamina EP2 Grease	Total Multis EP2	Silicon Grease RS 555-083	NYE Rheolube 368 F Strained Grease	WD-40 Lubricant/Inhibitor	Renolin B3 - VG10	All Purpose 3 in 1
π					Torsion Bars & Spring Clamps		Memory Assembly
Quickset, QSN & QSA	General Use Ball Housing	Handle Threads	'O' Rings				
TLS	General Use Spring Housing						
Cleanroom CRS				General Use Spring Housing			
MTS & MTP						Drive Spindle & Needle Bearings	
ISO 1000 & ISO 1500		Multiplier & Worm Gearbox					



British & International Standards Peace of mind through Quality

Ensuring consistency of our products for your application





MHH Engineering Co. Ltd. (Manufacturer of Torqueleader tools) is assessed and registered to BS EN ISO 9001:2008 Certificate FM 363 Hand Tools and Implements.

All Torqueleader tools are manufactured to the relevant British and International Engineering Standards and conform to the International Standard on Torque Tools **ISO 6789:2003** or as specified.


The International Standard ISO 6789:2003 for Hand Torque Tools states:

- The effective working range of a tool is from 20% to 100% of its maximum torque value
- The accuracy requirements for Torque Screwdrivers are +/- 6% of reading and for Torque Wrenches are +/- 4% of reading or +/- 6% for Torque Wrenches below 10 N.m
- The maximum torque value for each square drive size
- Scale and marking requirements
- **Explanation on Terms**
- **Accuracy** of Measuring and Calibrated Scale Tools is their ability to deliver the torque as set on their scale, dial or digital display. This is usually expressed as a percentage of the target torque
- **Resolution** of Measuring and Calibrated Scale Tools is the number of divisions that their full torque range is divided into. This can be displayed as decimal places on a digital display, number of divisions on a dial or graduations on a scale
- Repeatability of Preset Tools is the ability to consistently apply the same torque in subsequent tightening operations. This is usually expressed as a percentage of the preset torque.

- An overload ability of 125% of maximum torque capacity
- A calibration interval of 5000 cycles or 12 months
- Test and measuring procedures at 23° +/- 5°C
- The maximum permissible uncertainty of measurement of the calibration device shall be +/-1% of the indicated value

Explanation on Serial Numbers

All new and newly reconditioned Torqueleader tools are marked with a serial number which enables Complete Traceability. This number is stored together with other data such as the original works order number and calibration details



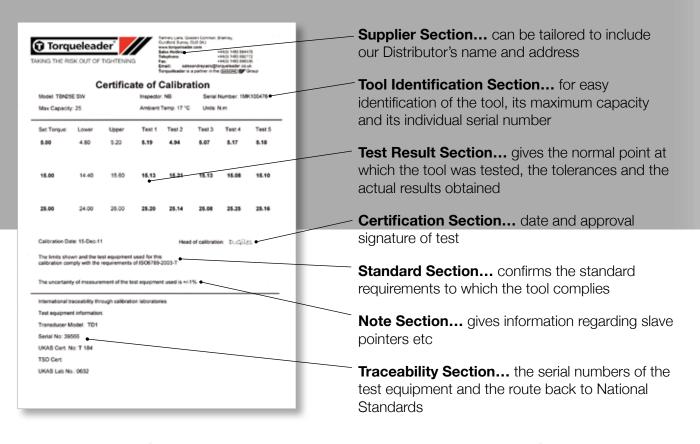
L = November

H = 2009

Certification & Traceability Why Calibration is Important

Torqueleader meet the rigorous International Standards





Torqueleader Calibration is Traceable to International Standards

All equipment used by us in the Calibration of Torque Tools is regularly checked to ensure that the results obtained are accurate. All Calibration Equipment is itself assessed using equipment with certification traceable to International Standards as listed below:

For Length/Metre & Weight/Mass:

- Coordinate Measuring Machine
- Transfer Standards held by National Physical Laboratory
- National Physical Laboratory Stabilised Lasers
- National Standard for the Metre*
- Trading Standards Department
- UKAS Accredited Mass Laboratory
- National Measurement Office
- International Bureau of Weights & Measures Sèvres, Paris

UKAS Accreditation Certificate for Torqueleader's Calibration Laboratory & Personnel



Torqueleader's testing and calibration procedures are performed using equipment traceable to National Standards




^{*} Defined as the length of the path travelled by light in vacuum during a time interval of 1/299 792 498 of a second

An Explanation of Torque Information on Measuring Torque

What you need to know to avoid incorrect tightening





Torque is the application of a **Force** acting at a radial **Distance** and tending to cause rotation. Torque is used to create tension in threaded fasteners.

When the nut and bolt are tightened the two plates are clamped together. The thread converts the applied torque into tension in the bolt shank. This in turn is converted into a clamping force. The amount of tension created in the bolt is critical.

Explanation on the creation of a Clamping Force

- The tension in the bolt creates a clamping force (generally referred to as the preload) between the two parts
- If the clamping force is too low, the fasteners can work loose due to vibration or movement between the component parts
- If a clamping force is too high, the fastener may permanently stretch and no longer apply the required clamping force
- In severe cases the fastener may fail in assembly or during use when under load

Explanation on how Torque is Calculated

- Torque is the result of multiplying the value of Force applied by the Distance from the point of application
- Comparing the two examples see below (A and B) the same resultant torque can be achieved with a lower Force if the Distance from the nut/bolt is increased

Force x Distance = Torque (See right)

- Example A: 20 N x 1 m = **20 N.m**
- Example B: 10 N x 2 m = **20 N.m**

Some Torque Wrenches are **length dependent** which means that the actual torque applied to the fastener varies if the hand position on the wrench is varied - even with the wrench preset. This occurs if the pivot point of the wrench mechanism is not coincidental with the centre of rotation of the fastener



Conversion Factors & Maximum Recommended Tightening Torques

Need help... call us on +44 (0) 1483 894 476



					Conversion	n Factors			
Units to be converted	MN.m	ISO — cN.m	N.m	→ ozf.in	ImperialIbf.in		d gf.cm	─ Metric ─ kgf.cm	kgf.m
1 mN.m	1		0.001	0.142	0.009	0.0007			0.0001
1 cN.m	10			1.416	0.088	0.007	102	0.102	0.001
1 N.m	1000	100		141.6	8.851	0.738	10197	10.20	0.102
1 ozf.in	7.062	0.706	0.007	1	0.0625	0.005	72	0.072	0.0007
1 lbf.in	113	11.3		16		0.083	1152.1		0.0115
1 lbf.ft	1356	135.6	1.356	192			13826	13.83	0.138
1 gf.cm	0.098	0.01	0.0001	0.014	0.0009	0.00007	1	0.001	0.00001
1 kgf.cm	98.07	9.807	0.098	13.89	0.868		1000		0.01
1 kgf.m	9807	980.7	9.807	1389	86.8		100000	100	1



Use our online Conversion Table at www.torqueleader.com/knowledge-centre/torque

		Hex S	izes	
Thread Diameter (mm)	Hex Key Size (mm)	Hex Key Size (mm)	Hex Key Size (mm)	Hex Head Size (mm)
M 2	_	1.5	1.27	4
M 2.5	_	2	1.5	5
M 3	2	2.5	2	5.5
M 4	2.5	3	2.5	7
M 5	3	4	3	8
M 6	4	5	4	10
M 7	-	-	_	11
M 8	5	6	5	13
M 10	6	8	6	17
M 12	8	10	8	19
M 14	_	_	_	22
M 16	-	14	10	24
M 18	_	_	_	27
M 20	_	17	12	30
M 22	_	_	_	32
M 24	_	_	_	36
M 27	_	_	_	_

Recommended Tightening Torques N.m								
Bolt Grade 8.8	Bolt Grade 10.9	Bolt Grade 12.9						
0.37	0.52	0.63						
0.86	1.21	1.45						
1.3	1.9	2.3						
3.0	4.3	5.1						
6.0	8.5	10.2						
10.3	14.7	17.9						
17.2	24.5	28.4						
25.5	35.3	42.2						
50.0	70.6	85.3						
87.3	123	147						
138	194	235						
211	299	358						
289	412	490						
412	579	698						
559	785	941						
711	1000	1198						
1049	1481	1775						









Torque N.m

These figures are for guidance only.
The torque for each application
should be calculated taking
into account all circumstances
that apply to that joint.









see pages 13 - 16



www.torqueleader.com

Tannery Lane, Gosden Common, Bramley, Guildford, Surrey GU5 0AJ